#### Marine Ecology March 2010, Volume 31 Issue 1, Pages 51 - 65

http://dx.doi.org/10.1111/j.1439-0485.2009.00334.x © 2010 Blackwell Verlag GmbH



The definitive version is available at <a href="http://www3.interscience.wiley.com/">http://www3.interscience.wiley.com/</a>

# The influence of geological, geochemical, and biogenic habitat heterogeneity on seep biodiversity

Erik E. Cordes<sup>1,\*</sup>, Marina R. Cunha<sup>2</sup>, Joëlle Galéron<sup>3</sup>, Camilo Mora<sup>4</sup>, Karine Olu-Le Roy<sup>3</sup>, Myriam Sibuet<sup>5</sup>, Saskia Van Gaever <sup>6</sup>, Ann Vanreusel<sup>6</sup> & Lisa A. Levin<sup>4</sup>

- <sup>1</sup> Biology Department, Temple University, Philadelphia, PA, USA
- <sup>2</sup> Departamento de Biologia & CESAM, Universidade de Aveiro, Campus de Santiago, Aveiro, Portugal
- <sup>3</sup> Département Etude des Ecosystemes Profonds, IFREMER, Centre de Brest, Plouzané, France
- <sup>4</sup> Scripps Institute of Oceanography, Gilman Drive, La Jolla, CA, USA
- <sup>5</sup> Institut Océanographique, Paris, France and formerly IFREMER, Centre de Brest, Plouzane, France
- <sup>6</sup> Marine Biology Research group, Ghent University, Ghent, Belgium
- \*: Corresponding author: Erik E. Cordes, email address: ecordes@temple.edu

#### **Abstract:**

Cold seeps are among the most heterogeneous of all continental margin habitats. Abiotic sources of heterogeneity in these systems include local variability in fluid flow, geochemistry, and substrate type, which give rise to different sets of microbial communities, microbial symbiont-bearing foundation species, and associated heterotrophic species. Biogenic habitats created by microbial mats and the symbiotic species including vesicomyid clams, bathymodiolin mussels, and siboglinid tubeworms add an additional layer of complexity to seep habitats. These forms of habitat heterogeneity result in a variety of macrofaunal and meiofaunal communities that respond to changes in structural complexity. habitat geochemistry, nutrient sources, and interspecific interactions in different ways and at different scales. These responses are predicted by a set of theoretical metacommunity models, the most appropriate of which for seep systems appears to be the 'species sorting' concept, an extension of niche theory. This concept is demonstrated through predictable patterns of community assembly, succession, and beta-level diversity. These processes are described using a newly developed analytical technique examining the change in the slope of the species accumulation curve with the number of habitats examined. The diversity response to heterogeneity has a consistent form, but quantitatively changes at different seep sites around the world as the types of habitats present and the size-classes of fauna analyzed change. The increase in beta diversity across seep habitat types demonstrates that cold seeps and associated biogenic habitats are significant sources of heterogeneity on continental margins globally.

**Keywords:** Beta diversity • chemosynthetic communities • cold seep • continental margin • macrofauna • meiofauna • metacommunity • species accumulation

#### Problem

While it has long been known that the ocean margins are a mixture of rugged mountainous terrain and sediment-covered slopes, it is only during the last thirty years that the true heterogeneity of the continental margins has been realized. By using high resolution swath-bathymetry, side-scan sonar and seismic data, a great variety of sea floor structures and biological habitats linked to methane, oil and gas seeps have been identified (Sibuet & Olu 1998, Pinheiro et al. 2003, Fisher et al. 2007, Rathburn et al. 2009, Sibuet & Vangrieshiem 2009). In situ observations with towed cameras, ROVs, and submersibles have revealed a particular suite of species adapted to utilize the chemosynthetic productivity in these habitats, and novel mechanisms that maintain biodiversity both at the local and regional scales. In this paper, we review existing data obtained from around the world and introduce new analyses pertaining to the patterns and drivers of biodiversity in deep seeps placing particular attention on the sources of habitat heterogeneity and their role in shaping the biodiversity of cold-seep habitats.

#### Sources of Heterogeneity

Cold-seep ecosystems have been discovered in almost all of the world's oceans in different geological settings of passive and active margins (Sibuet & Olu 1998), and contain a variety of geomorphic and biological features that are sources of heterogeneity (Table 1). These ecosystems are formed where subsurface fluids become rich in reduced chemicals (most notably methane and sulfide) and "seep" out at the sediment surface. Conduits for water extrusion result from a variety of processes including (1) tectonic activity, (2) differential compaction of organic-rich sediments, (3) gas hydrate dissociation and (4) subsurface salt migration. These sites are

often apparent using remote sensing technologies that detect the presence of bottom simulating

2 reflectors (BSR) or where structure is conspicuously absent in seismic profiles, where bubble

plumes appear on echo sounders, or as sites of organic matter deposition in deep canyons or

channels seen on multibeam bathymetry.

3

4

5

6

7

8

9

10

11

12

13

14

15

16

17

18

19

20

21

22

23

There are numerous types of geologic features created by seepage on the seafloor that occur at a variety of spatial scales, from a few meters to several kilometers (Table 1). Mud volcanoes created by mud circulation and fluid escape are large structures which can be several kilometers in diameter (Prior et al. 1989, Vogt et al. 1999, Grevemeyer et al. 2004). Pockmarks are caused by the escape of gas from the seafloor (Hovland & Judd 1988) and are often associated with gas hydrate accumulations (MacDonald et al. 1990, Olu et al. 2007a). Gas hydrate outcrops of various sizes are the surface manifestations of BSRs and can occur as small nodules, large vein-filling structures or massive mounds (Sassen et al. 1999, 2001). Brine lakes associated with the migration of hypersaline fluids from the subsurface can also occur as small pools or flows or large features hundreds of meters across (MacDonald et al. 1990, Medinaut 2000, Joye et al. 2005, Roberts et al. 2007). Carbonate concretions resulting from anaerobic hydrocarbon oxidation also appear in areas of active fluid seepage through the seabed (Aharon & Fu 2000, Aloisi et al. 2000, Luff et al. 2004) and may eventually serve to slow the flux of fluid to the seafloor (Roberts 2001). All of these features may be present within a single seep site and provide a highly diverse suite of potential habitats for both endemic seep organisms and more opportunistic colonists (Fig. 1).

The geologic conditions at a seep site can result in different potential biogeochemical pathways, while the geochemical conditions are greatly affected by the microbial processes occurring within surface sediments. Microbial consortia (aggregates of archaea and bacteria)

produce sulphide by the reduction of sulphate coupled to anaerobic methane oxidation in the upper sediment column (Aharon & Fu 2000, Boetius et al. 2000). Other processes are aerobic, such as carbon fixation through oxidation of methane or sulfide. This can be carried out by free-living microbes, but may be particularly efficient in the context of symbiosis between specialized bacteria and the habitat-forming invertebrate taxa (see review by Dubilier et al 2008). These processes create the conditions necessary for the symbiont-bearing species utilizing methane, sulphide, or occasionally both to inhabit and flourish in the seep environment.

1

2

3

4

5

6

7

8

9

10

11

12

13

14

15

16

17

18

19

20

21

22

23

The species richness and density of the symbiont-bearing megafauna communities are highly variable among different sites and may be explained not only by the depth and age of the geologic features but also by habitat heterogeneity. These forms of heterogeneity, including the geometry of seeps, the intensity and volume of fluid flow (Henry et al. 1992), the occurrence of gas hydrates, the methane and sulphide concentrations and their fluxes through the underlying sediment (Fig. 2) are manifested as differences among sites, areas within a site, or even in the variability in biogeochemical processes within the top sediment layers (MacDonald et al. 1989, Goffredi & Barry 2002, Levin et al. 2003, Treude et al. 2003, Olu et al. 2007a). Locally the presence of bacterial mats and numerous large animals belonging to a limited number of phyla and families have been considered as one of the best indicators of active seeps marked by the existence of high levels of localized, chemosynthesis-based, primary productivity (Fig. 1). Typical symbiotic seep organisms include siboglinid polychaetes (vestimentiferan tubeworms and frenulate and monoliferan pogonophorans), bivalves (bathymodiolin mussels, and vesicomyid, lucinid, solemyid, and thyasirid clams), and sponges (Cladorhizidae) (see reviews by Sibuet & Olu 1998, 2002, Levin 2005, Cordes et al. 2009). The habitats that these various symbiotic species create supplement the geologic heterogeneity at various cold seeps (Fig. 2).

2 Perception of habitat heterogeneity

A habitat corresponds to a delimited spatial domain with characteristic environmental conditions in which particular species may exist forming a distinctive community or assemblage. The definition of habitat is scale-dependent because relatively homogenous parameters measured at a given scale may appear heterogeneous at different observational scales (Levin 1992). The perception of habitat and habitat heterogeneity by different taxa is dependent on their size, mobility and dispersal capability (Morris 1987). The habitat heterogeneity hypothesis assumes that structurally complex habitats lead to an increase in species diversity by providing a higher number of distinct niche dimensions and diverse ways of exploiting resources (MacArthur & Wilson 1967). At some point, depending on scale and the organism's perception, habitat heterogeneity may become habitat fragmentation and negative effects on species diversity may occur as a consequence of the disruption of key biological processes such as dispersal and resource acquisition (Saunders et al. 1991).

At the smallest scales, microbial distribution will be determined largely by the availability of reductants and oxidants to drive biogeochemical transformations. Microbially-influenced biogeochemical processes in turn contribute to habitat heterogeneity at spatial scales relevant for all faunal groups. Methane and sulphide flux rates may primarily determine the distribution of specialized symbiont-bearing megafauna such as tubeworms, mussels and clams (MacDonald et al. 1989). This can lead to high turnover of symbiont-bearing foundation species among habitats within a seep site (Olu et al. 2007a). The most active areas exhibit sediment instability in the form of fluid or mud flows, which will favour the occurrence of foraging mobile organisms (e.g. gastropods, echinoids) over sessile megafaunal species (Fisher et al. 2007). As

1 fluid flow slows, high rates of carbonate precipitation resulting as a by-product of hydrocarbon

2 oxidation provide hard substrata for sessile seep fauna, and also filter/suspension feeders such as

sponges, soft corals and stony corals (Cordes et al. 2008). The presence of habitat-forming

megafaunal organisms will add structural complexity that may be perceived by smaller

organisms (macro- and meiofauna) as habitat heterogeneity. Symbiotic species may also alter

fluid flux and biogeochemical processes and increase small-scale habitat heterogeneity for

smaller size classes of fauna (Treude et al. 2003, Cordes et al. 2005a).

There are usually lower rates of associated megafauna, macrofauna, and meiofauna species turnover between areas of different fluid flow intensity and geochemistry (Olu et al. 2009) with similar communities occasionally found in tubeworm aggregations and mussel beds at the same site (Cordes et al. 2009). Rather than complete species replacement and exclusion, turnover is normally manifested as shifts in dominance at the genus or family level (e.g., the REGAB seeps, Menot et al, this issue, Olu et al. 2009, Van Gaever et al. in press). Turnover may occur among different habitat types as defined by the foundation species present, or may also be evident in successional shifts in community composition over the course of the long life-span of the seep foundation species (Bergquist et al. 2003, Cordes et al. 2005b).

#### *Measuring habitat heterogeneity*

Generally, habitat heterogeneity has been defined in relation to the number, extent (percentage cover, height/volume, patch size) and variety of physically structuring elements within a given habitat. In addition to physical structure, spatial and temporal variability in fluid flux may add a component of heterogeneity (Henry et al. 1992) that is less well constrained in the seep environment, but has obvious biological consequences (Levin et al. 2003). The

definition and meaning of habitat heterogeneity varies considerably depending on the taxonomic

2 group and spatial resolution under consideration. The scale of observation may range from the

3 architecture of a single organism (Bradshaw et al. 2003), to landscape patterns (Lawrie &

4 McQuaid 2001, Le Hir & Hily 2005), to topographic heterogeneity at the continental-margin

scale. Multibeam bathymetry will provide a detailed image of the terrain of the seafloor, and may

be complimented by an examination of acoustic backscatter providing information on the

location of hard substrata and sub-bottom seismic reflectivity used to locate potential conduits

for fluid migration (Roberts et al. 2007, Klauke et al. 2008).

At a more local scale, textural analysis of sidescan sonar images is useful for mapping marine benthic habitats but visual ground-truthing is required to establish the relationship between texture, bottom type, and animal distributions (Cochrane & Lafferty 2002, Roberts et al. 2007, Sahling et al. 2008, Schlacher et al., this volume). This may be accomplished by using video mosaic analysis to map biogenic habitats defined by structuring megafaunal species (Jerosch et al. 2006, Olu-Le Roy et al. 2007a, Lessard-Pilon et al. submitted). Even though they are called "cold seeps," thermal gradients may be used to define the fluid flow variability of active sites at an even finer scale (Olu et al. 1997, Grevemeyer et al. 2004, Niemann et al. 2006).

Measuring faunal diversity

Patterns of species diversity change over multiple scales (Levin 1992). On large spatial and temporal scales species diversity depends on evolutionary history and the size of the regional species pool. At smaller scales, biotic interactions and habitat selection result in the patterns of diversity that are most often observed and measured. However, the local mechanisms that

influence diversity interact on broader scales that result in regional patterns of diversity and establish a relationship between regional and local diversity (Ricklefs 2004).

Widely used diversity indices combine the richness of component species with their relative abundance at a defined point in space and time (eg. Washington 1984) but the number of species (species richness) is the simplest measure of local and regional diversity (Magurran 1988). Species richness of different samples or sites (alpha diversity) may be examined using analysis of variance of diversity indices or by comparing the shapes of species accumulation and rarefaction curves (Colwell et al. 2004, Hurlbert 1971, Ugland et al. 2003), while species turnover among habitats (beta diversity) usually involves dimensionless metrics (Magurran 1988). Rarefaction scales down species richness to compare the same number of individuals across samples, largely avoiding some common pitfalls in the measurement and comparison of species richness (Gotelli & Colwell 2001).

#### Examining the Response of Diversity to Habitat Heterogeneity

Sampling species turnover within and among habitats generates a predictable response of diversity to habitat heterogeneity. Species accumulation curves (number of new species added per sample) take a log form with the rate of species additions declining with the number of samples added (Colwell & Coddington 1994, Gotelli and Colwell 2001, Mora et al 2007). The initial slope of this curve is estimated as the slope of the relationship between log-transformed number of samples on the x-axis and cumulative number of species on the y-axis. Within a single habitat, this examines species turnover among samples and will increase in diverse or heterogeneous habitats. Among multiple habitats, the slope of this curve is an estimate of beta diversity or the dissimilarity among habitats, with higher values for habitats with fewer species

1 in common. As the number of habitats increases, the slope of this line should theoretically

2 increase as additional samples from different species pools are added to the data set. This

3 relationship between the slope of the species accumulation curve and the number of habitats

sampled will also be saturating, and will approach an asymptote as the habitats included begin to

contain all of the species from the regional species pool.

6

7

8

9

10

11

12

13

14

15

16

17

18

19

20

21

22

4

5

#### Methods

In this study, we gathered data on the presence of species in samples obtained from different deep-sea seep and adjacent habitats around the world. Accumulation curves were generated for each possible combination of habitats within a region. Curves were rarefied by quantifying the number of species present in an increasing number of samples, randomly selected without replacement, from the available pool of samples to avoid distortions in the curves due to variations in species abundance and sampling effort (Gotelli & Colwell 2001). Randomizations were repeated 100 times and the number of species for each number of samples averaged over all iterations. Once a curve was generated, it was linearized with a log transformation of the number of samples and the slope of the line was calculated. Curves were generated for each habitat within a region, then curves were generated for a successively higher number of habitats within a region until all habitats present in the region were contained in a single curve. This hierarchal creation of curves allows the determination of which habitats add relatively more new species to the regional pool of species and how the emerging pattern compares to other regions. This method was automated with a Visual Basic Script run from Excel that is provided with this article (Supplement1).

This analysis was carried out on macrofauna sampled from the seeps of the Pacific coast of California and Oregon and the Gulf of Mexico as well as meiofauna from the Gulf of Guinea and Håkon Mosby mud volcano on the Norwegian Margin. The macrofauna data sets were generated at the species level and meiofauna data sets were provided at the genus level. The Gulf of Mexico data include communities sampled with vestimentiferan tubeworm aggregations, bathymodiolin mussel beds, and Lophelia pertusa coral structure and were sieved to 2 mm (Bergquist et al. 2003, 2005, Cordes et al. 2005b, 2006, 2008). The CA and OR macrofaunal samples were from near-seep (transition) sediments, vesicomyid clam beds, oxygen minimum zones, bacterial mats, and background non-seep sediments collected in sediment cores and sieved to 300 µm (Levin et al. this issue). Gulf of Guinea and Håkon Mosby nematode communities were sampled with a multicorer outside the seep and ROV pushcores inside the active seep area, and sieved on a 32 µm sieve. Gulf of Guinea habitats included seep, transition zone adjacent to the seep, canyon, and control sediments (Van Gaever et al. this issue). The Håkon Mosby samples were from bacterial mats, siboglinid-associated sediments from the outer rim of the volcano, and control sediments (Van Gaever et al. 2006).

16

17

18

19

20

21

22

23

1

2

3

4

5

6

7

8

9

10

11

12

13

14

15

#### **Results and Discussion**

The highest within-habitat diversity from all of these samples (slope of the curve within a single habitat) was found in the nematode communities from Håkon Mosby followed by Gulf of Guinea (Fig. 3). In fact, the steepest slope of the curves generated from the Håkon Mosby data was found among the single-habitat group of replicate samples. These results suggest that the alpha diversity in meiofaunal communities at seeps may be greater than macrofaunal diversity, even though the nematode communities were only identified to the genus level and therefore

contain an even greater diversity at the species level. The high level of variability in the slopes of the single-habitat curves for both the nematode genera and the meiofauna orders from this mud volcano is likely due to the variability in the habitat types with highly heterogeneous control and tubeworm sediments on one hand and strongly nematode-dominated center and reduced-sediment habitats on the other hand. The meiofaunal communities may be responding to small-scale heterogeneity within each habitat, and the use of broad habitat characterizations based on the visual assessment of the communities may mask the microhabitat heterogeneity to which the meiofauna respond. Indeed, nematode assemblages exhibit distinct vertical profiles in the sediment with different taxa in the surface sediments compared to the subsurface sediment fauna, pointing to species-specific distribution patterns at the millimeter to centimeter scales. Similar observations also apply to the macrofauna from CA seep sediments (Levin et al. 2003).

When additional habitats are added to this analysis, the greatest rate of increase in the accumulation of species is found in the Gulf of Mexico habitats (Fig. 3). The high level of beta diversity among the mussel, tubeworm, and coral-associated communities is likely due to the strong differences in habitat chemistry as well as the differences in the structure of the biogenic habitats themselves (Cordes et al. 2008, Buhl Mortensen et al. this issue). In addition, interspecific interactions (both positive and negative) among the foundation species and the communities they host will contribute to these patterns in diversity (Bergquist et al. 2003, Cordes et al. 2008). These interactions may account for the greater level of species turnover in this example where biogenic habitats exhibit higher rates of species turnover than habitats from other systems that are primarily defined by geological habitat characteristics.

Following the Gulf of Mexico habitats, both the macrofaunal communities of the Pacific seeps and the meiofaunal nematode communities of the Gulf of Guinea exhibited similar rates of

species accumulation as different habitats are added to the analysis. Gulf of Guinea nematode

2 diversity was higher than CA and OR margin macrofaunal diversity, possibly due to the presence

of an oxygen minimum zone off of CA and OR, but the slopes of the two relationships were very

similar. The similarity in the size fractions of the fauna sampled and the habitat types contained

in the investigations likely contributed to the similarity in these patterns.

To examine broader changes in diversity with habitat heterogeneity, the full meiofaunal data sets from Håkon Mosby and Gulf of Guinea were combined and examined at the order level (lowest level of taxonomic resolution). At this broad level, the relationship between diversity and habitat heterogeneity begins to fall off. Even though these communities are from two locations separated by over 6000 km, the orders capable of colonizing deep-sea seep-related habitats appear to be limited and shared among these communities world-wide, and also appear to include other non-reducing deep-sea communities. Therefore, samples from only 2 or 3 habitats can represent a large proportion of the gamma diversity of seep meiofaunal communities at the order level.

*Ecological Underpinnings of the Habitat Heterogeneity – Diversity Relationship* 

Different sources of heterogeneity can act to shape the path of community assembly in different ways. Recent work in ecology has identified a series of theoretical models to address how communities are assembled as metacommunities and how habitat heterogeneity, as patches of distinct habitat types, might influence this process (Leibold et al. 2004). The four models, species sorting, patch dynamics, mass effect, and neutral theory, all may play a role in the assembly of seep communities, but in different ways and with different intensities.

The species sorting model describes a strong effect of niche specialization where communities are largely structured by habitat characteristics. Habitat patches are theoretically distributed along a gradient of one or more environmental factors and the species are sorted along this gradient into the habitats to which they are best adapted. This form of community assembly has been demonstrated in the clam beds surrounding point-sources of fluids in Monterey Bay where "Calyptogena" kilmeri inhabits areas of high pore-water sulfide concentrations and Calyptogena pacifica (sensu Krylova & Sahling 2006) beds surround the periphery of the C. kilmeri zone where sulfide concentrations are lower (Barry et al. 1997, Goffredi & Barry 2002). Infaunal communities of Hydrate Ridge off the coast of Oregon also show a significant response to gradients in sulfide concentration where sulfide increases from background sediments to Acharax beds, Calyptogena beds, and Beggiatoa mats (Sahling et al. 2002). These community changes were related to the dynamics of fluid flow and sulfide concentration, but are also influenced by the seep fauna themselves through sediment irrigation (Treude et al 2003). Similar changes in clam bed – bacterial mat –near seep– and background sediments are reported on the California and Oregon margins (Levin et al. 2003, this issue). Species sorting along geochemical gradients is also demonstrated in the Gulf of Mexico vestimentiferan aggregations where the distribution of many of the associated species exhibited significant correlations, both positive and negative, with epibenthic sulfide levels (Cordes et al. 2005b). Some of these species appeared to be functionally redundant (similar trophic niches), but were found in different aggregations according to the sulfide levels (different realized niches). More broadly, this concept is demonstrated in the differences among communities sampled in mussel beds consisting of Bathymodiolus childressi with methanotrophic symbionts, tubeworm aggregations of Lamellibrachia luymesi and Seepiophila jonesi with sulfide-oxidizing symbionts,

1

2

3

4

5

6

7

8

9

10

11

12

13

14

15

16

17

18

19

20

21

22

and the deep-water coral *Lophelia pertusa* without symbionts (Bergquist et al. 2005, Cordes et

al. 2008, 2009). Theoretically, the co-occurrence of habitat patches that select for specific

3 communities within a single seep site should lead to increased beta diversity at the site scale as

4 observed for the Gulf of Mexico communities (Fig. 2).

5

6

7

8

9

10

11

12

13

14

15

16

17

18

19

20

21

22

23

Patch dynamics considers a relatively homogenous environment where the relative importance of competition and dispersal explain the composition of the community in any one habitat patch. Regional coexistence of species is provided by a tradeoff between competitive ability and dispersal capacity. The weaker competitor may be able to colonize a patch first, but eventually the poor disperser will arrive in the patch and outcompete the first. This theory explains community dynamics where successional processes dominate. An example of this form of temporal dynamics comes from the vestimentiferan aggregations of the Gulf of Mexico. In this system, young tubeworm habitats are colonized by endemic seep species from families common to seeps around the world and are slowly replaced by species common to the surrounding benthos of the Gulf of Mexico (Bergquist et al. 2003, Cordes et al. 2005b). There is also evidence that this pattern of seep succession occurs on geologic time scales. On the Barbados Accretionary Prism, the series of diapiric structures exhibits a variety of different fluidflow patterns and correspondingly disparate community composition in terms of the relative abundance of vesicomyid and bathymodioline bivalves (Olu et al. 1996). A similar pattern was documented on the mud volcanoes of the eastern Mediterranean where active sites exhibited high methane and particulate flux and slower-flux sites contained greater areas of carbonate crusts (Olu et al. 2004). The relative age of the carbonate build-ups on mound structures in the Gulf of Mexico also greatly influences the types of seep (and non-seep) communities that develop at those sites (Roberts & Carney 1997, Fisher et al. 2007).

The mass effect describes a pattern of species abundance involving source and sink populations. At large or particularly suitable habitats, the population size of a given species will be quite high. This site will serve as a source of propagules dispersing into relatively small habitats where the probability of local extinction is high, or in marginal habitats where recruitment success or adult survivorship is relatively low. A series of localized, marginal habitats could also potentially link widely distributed sources populations. These interspersed "sink" populations could account for the low level of genetic divergence among widely distributed populations of bathymodiolin mussels in the Atlantic basin (Cordes et al. 2007, Olu-Le Roy et al. 2007b, Génio et al. 2008) and vestimentiferan siboglinids on the Atlantic and Pacific sides of the Isthmus of Panama (McMullin 2003). For the meiofauna, the mass effect could explain source-sink exchange between shallow-water and deep-sea reduced environments but does not seem to account for exchange between seeps or reduced environments along adjacent continental margin sites. Indeed different seeps consist of the same orders of meiofauna (Fig. 3) but only rarely share the same dominant species, rather these species seem to be primarily derived from more abundant assemblages in shallow-water, organic-rich sediments (Van Gaever et al 2006, in press, this issue). Neutral theory predicts that random effects of colonization and extinction will produce observed species distribution patterns, assuming that species and habitat patches are all similar (but not necessarily identical). Because of the relatively strong influence of habitat chemistry on community composition that has been demonstrated in numerous settings, this theory appears to

1

2

3

4

5

6

7

8

9

10

11

12

13

14

15

16

17

18

19

20

21

22

23

similar habitat requirements or environmental tolerances. This model could account for some of

taxonomic groups if they are assumed to have a certain degree of functional redundancy and

be less applicable to seep ecosystems. However, this theory could apply within certain

the variability in community structure seen in young tubeworm aggregations at the more isolated seep sites in the Gulf of Mexico (Cordes et al. 2006). These vestimentiferan-associated communities did not strictly adhere to the model of community succession and appeared to be a more random accumulation of a subset of the potential pool of seep-endemic species commonly inhabiting the more extensive seep sites in the region. This theory could also apply to the background species that begin to colonize a seep following the reduction in seepage along with concentrations of sulfide and methane. These are often megafaunal predators that may be taking advantage of the elevated biomass at the seeps and potentially transporting seep productivity off site (MacAvoy et al. 2003, Sellanes et al. 2008). This component of the community would be a random accumulation of background species that happened to wander into the seep site and be observed or sampled while they were there. Again, neutral theory would only apply to a subset of the community (non-endemic vagrant species) and a subset of the habitat patches (early successional stages in isolated habitats).

These four models do not represent mutually exclusive hypotheses and could all contribute to our understanding of diversity and its response to habitat heterogeneity (Gravel et al. 2006). The species sorting model appears to most accurately represent the situation found at the seeps and explains a large portion of the previously demonstrated seep species distributions, particularly for the symbiont-bearing species. The patch dynamics model could help explain the successional patterns observed at some sites and the potential for high beta diversity where there were groups of habitat patches in different stages of succession. The mass effect may apply to some areas where sufficient high-density and low-density sites are spread over a large area such as the Gulf of Mexico or the entire Atlantic Basin, but examples of this situation are more rare. The neutral theory, although seemingly diametrically opposed to the species sorting (niche)

theory, may also explain the distribution patterns observed at seeps, particularly for the vagrant

species (sensu Carney 1994) that colonize the seeps and potentially utilize the increased

3 productivity at those sites. However, we note that assemblages may appear to fit the neutral

theory if the appropriate space and time scales or resource dimensions causing species sorting or

creating patches are not investigated.

Underlying Mechanisms of the Diversity Response to Habitat Heterogeneity

If we assume that the most applicable theory of community assembly at seeps is the species sorting model, we may further examine the mechanisms by which species are sorted along environmental gradients. The mechanisms underlying the relationship between habitat heterogeneity and animal biodiversity at seeps are as complex as the seep habitats themselves. Geochemical, geological, and microbial drivers as well as biological interactions are all known to play critical roles in determining species distributions. The processes at play operate over a broad range of space and time scales from cm to many km, and from hours to MY (Fig. 5). On small scales they interact with one another to dictate biological activities as diverse as attraction to settlement, physiological tolerances, feeding mode and diet, life history, and symbioses. In addition the abiotic factors that enable or inhibit the presence of prey, predator, competitor or symbiont will in turn affect the synecological interactions that determine animal distributions at seeps.

Much of the habitat heterogeneity that we observe at seeps, regardless of its form, is driven by the patchy availability of methane and sulfide. While the geochemical conditions and availability of reduced compounds dictate the suitability of the habitat for the C fixation activities of bacterial symbionts, and thus the nutritional condition of the host invertebrates, they

also establish a physiological realm that includes sulfide-tolerant species and excludes intolerant animal species (MacDonald et al. 1990, Barry et al. 1997; Olu et al. 1996, 1997, 2007a; Sahling et al. 2002, Levin et al. 2003). Sulfide gradients appear to affect the spatial distribution of animals horizontally and vertically within the sediment column (e.g., Levin et al. 2003), and to select evolutionarily for the radiation of taxa with sulfide (and low-oxygen) tolerance or detoxification capabilities (Hourdez et al. 2002, Hourdez & Lallier 2007). Sulfide, methane, or the microbes that utilize and produce them, may provide cues for settlement of some species and act as settlement inhibitors of others (Levin et al. 2006). Reduced compounds such as methane and sulfide also fuel a free-living microbial community that provides nutrition (and possibly settlement cues) for a wide array of smaller grazing, deposit feeding and suspension feeding taxa, as well as for bacterivores that may specialize on microbes with specific metabolic pathways or morphologies (Van Dover and Fry 1994, Robinson et al. 2004). Many of the mechanisms linking heterogeneity to diversity are facilitative. Microbial mats of sulfide oxidizers have been proposed to transform sulfide into inert, non-toxic forms, creating a more favorable microhabitat that facilitates eukaryotic organisms (Gallardo et al. 1994, Bruchert et al. 2003). In addition, microbial consortia of anaerobic methane oxidizers precipitate carbonate, which provides a complex, often extensive hard substrate habitat for seep fauna. Aggregating megafauna form biogenic bushes (tubeworms), beds (bathymodiolin mussels, vesicomyid clams, ampharetid tubes, sponges) or fields (frenulate pogonophorans) that diversify available ecological niches by providing substrate, refuge, and food to a host of small invertebrates that live parasitically, commensally as epifauna, or in loose association (Bergquist

1

2

3

4

5

6

7

8

9

10

11

12

13

14

15

16

17

18

19

20

21

22

23

et al. 2003, 2005, Turnipseed et al. 2004, Cordes et al. 2005b, 2006). In addition, some of these

taxa further act as autogenic habitat engineers through irrigation, burrowing, and symbiont

1 uptake of sulfide, all of which modify chemical conditions in ways that may benefit the free-2 living chemoautotrophic microbes that feed associated invertebrates and detoxify the habitat for metazoans (Sahling et al. 2002, Treude et al. 2003, Cordes et al. 2003, 2005a, Boetius 2005). 3 4 The REGAB pockmark site at 3000 m water depth in the Guinea basin near the Congo 5 canyon is one of the few sites where the mechanism underlying the diversity response may be 6 examined in all three size classes of fauna (Sibuet and Vangriesheim 2009). At the pockmark 7 scale, assemblages of vesicomyid and mytilid bivalves and siboglinid tube worms are sorted 8 along gradients in methane fluid flow and substratum variability from the center to the periphery 9 of the pockmark. However, in the central, active area there is also a high level of smaller-scale 10 geochemical heterogeneity driving the distribution of the symbiont-bearing taxa (Ondréas et al. 11 2005, Olu et al. 2007a). In the central area, the distribution of the foundation species largely 12 controls the relative abundance of the associated megafauna, while larger-scale patterns are generated by gradients in fluid flow and substratum type (Olu et al. 2009). The relative 13 14 abundance of the macrofauna and meiofauna appear to be greatly influenced by the type of 15 biogenic habitat (Menot et al. this issue, Van Gaever et al. 2009), with the vertical distribution of the infaunal species strongly impacted by the influence of the tubeworms and mussels on the 16 17 sediment biogeochemistry (Menot et al. this issue). At the seeps along the Nordic Margin, 18 meiofauna communities also show shifts in the proportions of the dominant genera from the siboglinid fields to background sediments (Van Gaever et al. 2006; Van Gaever et al. 2009). 19

siboglinid fields to background sediments (Van Gaever et al. 2006; Van Gaever et al. 2009).

Although most of these taxa show a continuous distribution over both habitats (Fig. 2, 3), the increase in abundance suggests that some taxa are better adapted to the more reduced conditions of the siboglinid patches while others prefer the adjacent control sediments. These investigations suggest that while there are subtle differences in the mechanism underlying the patterns, that the

20

21

22

response of diversity to habitat heterogeneity is consistent among the different size classes of

fauna at seeps as well as in other habitats.

3

1

2

4 Summary

5 There are numerous sources of heterogeneity in seep ecosystems, and a variety of responses to 6 this heterogeneity. Differences in geological drivers, fluid flux, and biogeochemical processes, as 7 well as the influence of symbiont-hosting foundation species on these processes, provide among 8 the highest levels of local and regional habitat heterogeneity in any continental margin or deep-9 sea habitat. The diversity response appears to be strongest at the local (alpha level) in meiofaunal 10 communities, while the beta level diversity response of the macrofaunal communities is greater 11 as different types of biogenic habitats are investigated. These differences among the 12 communities are most likely attributed to the influence of niche differentiation among these habitats and the fauna that inhabit them. The strong influence of habitat chemistry on the seep 13 14 fauna is apparent in these analyses, and is the basis of the conclusion that the species sorting 15 concept is the most applicable to seep systems. It is our hope that these findings and techniques 16 will inform future studies of the diversity response to habitat heterogeneity and that some general

18

19

20

21

22

23

17

Acknowledgements. The inspiration for much of the content of this manuscript came from the

Census of Marine Life COMARGE (Continental Margin Ecosystems on a world wide scale)

principles of ecological theory might arise from future research in this field.

Habitat Heterogeneity workshop at Scripps Institution of Oceanography in La Jolla CA in

August 2008 funded by the COMARGE program supported by the Sloan Foundation and

Foundation Total. The authors acknowledge helpful discussions on the content of this manuscript

- during the workshop with Ashley Rowden, Eva Ramirez-Llodra, and Fred Grassle. Additional
- 2 input on Table 1 came from Greg Rouse, Andrew Thurber, Victoria Orphan and Shana Goffredi.
- 3 We also acknowledge the National Science Foundation (OCE), NOAA West Coast National
- 4 Undersea Research Center, NOAA Office of Ocean Exploration, the U.S. Minerals Management
- 5 Service, Ifremer, Institut Océanographique, Foundation Albert 1er Paris and the Sloan
- 6 Foundation through COMARGE and the Future of Marine Animal Populations (FMAP) Project
- 7 for funding the research that provided data for the analyses in this paper.

8

9 Literature Cited

- Aharon P., Fu B. (2000) Microbial sulfate reduction rates and sulfur oxygen isotope
- fractionations at oil and gas seeps in deepwater Gulf of Mexico. Geochimica et
- 13 *Cosmochimica Acta*, **64**, 233-246.
- Aloisi, G., Pierre, C., Rouchy, J.-M., Foucher, J.-P., Woodside, J., Party, t.M.S., 2000. Methane-
- related authigenic carbonates of eastern Mediterranean Sea mud volcanoes and their
- possible relation to gas hydrate destabilisation. *Earth and Planetary Science Letters* **184**,
- 17 321-338.
- 18 Barry J.P., Kochevar R.E., Baxter C.H. (1997) The influence of pore-water chemistry and
- 19 physiology on the distribution of vesicomyid clams at cold seeps in Monterey Bay:
- 20 Implications for patterns of chemosynthetic community organization. Limnology and
- 21 Oceanography, 42, 318-328.

- 1 Bergquist D.C., Ward T., Cordes E.E., McNelis T., Kosoff R., Hourdez S., Carney R., Fisher
- 2 C.R. (2003) Community structure of vestimentiferan-generated habitat islands from Gulf
- of Mexico cold seeps. J Exp Mar Biol Ecol 289: 197-222.
- 4 Berquist D.C., Fleckenstein C., Knisel J., Begley B., MacDonald I.R., Fisher C.R. (2005)
- 5 Variations in seep mussel bed communities along physical and chemical environmental
- 6 gradients. *Marine Ecology Program Series*, **293**, 99-108.
- 7 Boetius A., Ravenschlag K., Schubert C.J., Rickert D., Widdel F., Gieseke A., Amann R.,
- 8 Jørgensen B.B., Witte U., Pfannkuche O. (2000) A marine microbial consortium
- apparently mediating anaerobic oxidation of methane. *Nature*, **407**, 623-626.
- Boetius A. (2005) Microfauna-macrofauna interaction on the seafloor: lessons from the
- tubeworm. *Public Library of Science: Biology*, **3**, 375-378.
- 12 Bradshaw C., Collins P., Brand A.R. (2003) To what extent does upright sessile epifauna affect
- benthic biodiversity and community composition? *Marine Biology*, **143**, 783-791.
- Brüchert, V., Jørgensen, B. B. Neumann, K., Reichmann, D., Schlösser, M. and Schulz, H.
- 15 (2003) Regulation of bacterial sulphate reduction and hydrogen sulfide fluxes in the
- 16 central Namibian coastal upwelling zone, *Geochim. Cosmochim. Acta*, **67**, 4505–4518.
- Buhl-Mortensen L., Vanreusel A., Gooday A.J., Levin L.A., Priede M., Buhl-Mortensen P.,
- 18 Gheerardhyn H., Maarten Raes M., King N.J. (this issue) The role of biological structures
- as a source of habitat heterogeneity and biodiversity on the ocean margins. *Marine*
- 20 Ecology
- 21 Carney, R.S. (1994) Consideration of the oasis analogy for chemosynthetic communities at Gulf
- of Mexico hydrocarbon vents. *Geo-Marine Letters*, **14**, 149-159.

- 1 Cochrane G.R., Lafferty K.D. (2002) Use of acoustic classification of sidescan sonar data for
- 2 mapping benthic habitat in the Northern Channel Islands, California. *Continental Shelf*
- 3 *Research*, **22**, 683-690.
- 4 Colwell R.K., Coddington J.A. (1994) Estimating terrestrial biodiversity through extrapolation.
- 5 Philosophical Transactions of the Royal Society B, **345**, 101–118.
- 6 Colwell R.K., Mao C.X., Chang J. (2004) Interpolating, extrapolating, and comparing incidence-
- based accumulation curves. *Ecology*, **85**, 2717-2727.
- 8 Cordes E.E., Bergquist D.C., Shea K., Fisher C.R. (2003) Hydrogen sulfide demand of long-
- 9 lived vestimentiferan tube worm aggregations modifies the chemical environment at
- deep-sea hydrocarbon seeps. *Ecology Letters*, **6**, 212-219.
- 11 Cordes E.E., Arthur M.A., Shea K., Fisher C.R. (2005a) Modeling the mutualistic interactions
- between tubeworms and microbial consortia. *Public Library of Science: Biology*, **3**, 497-
- 13 506.
- 14 Cordes E.E., Hourdez S., Predmore B.L., Redding M.L., Fisher C.R. (2005b) Succession of
- 15 hydrocarbon seep communities associated with the long-lived foundation species
- Lamellibrachia luymesi. Marine Ecology Program Series, **305**, 17-29.
- 17 Cordes E.E., Bergquist D.C., Predmore B.L., Dienes P., Jones C., Deines P., Telesnicki G.,
- Fisher C.R. (2006) Alternate unstable states: convergent paths of succession in
- 19 hydrocarbon-seep tubeworm-associated communities. *Journal of Experimental Marine*
- 20 *Biology and Ecology*, **339**, 159-176.
- 21 Cordes E.E., Carney S.L., Hourdez S., Carney R.S., Brooks J.M., Fisher C.R. (2007) Cold seeps
- of the deep Gulf of Mexico: Community structure and biogeographic comparisons to
- 23 Atlantic equatorial belt seep communities. *Deep-Sea Research I*, **54**, 637-653.

- 1 Cordes E.E., McGinley M., Podowski E.L., Becker E.L., Lessard-Pilon S., Viada S., Fisher C.R.
- 2 (2008) Coral communities of the deep Gulf of Mexico. *Deep-Sea Research I*, **55**, 777-
- 3 787.
- 4 Cordes E.E., Bergquist D.C., Fisher C.R. (2009) Macro-ecology of Gulf of Mexico cold seeps.
- 5 Annual Reviews in Marine Science, 1, 143-168.
- 6 Dubilier, N., Bergin, C., Lott, C. (2008) Symbiotic diversity in marine animals: the art of
- 7 harnessing chemosynthesis. *Nature Reviews Microbiology*, **6**, 725-740.
- 8 Fisher C.R., Roberts H.H., Cordes E.E., Bernard B. (2007) Cold seeps and associated
- 9 communities of the Gulf of Mexico. *Oceanography*, **20**, 118-129.
- Gallardo, V., Cañete, J. I, Roa, R., Enriquez-Briones, S. and Baltazar, M. (1994) Recruitment of
- the squat lobster *Pleuroncodes monodon* on the continental shelf off Central Chile, J.
- 12 *Crustacean Biol.* **14**, 665-669.
- Génio L., Johnson S.B., Vrijenhoek R.C., Cunha M.R., Tyler P.A., Kiel S., Little C.T.S. (2008)
- New record of "Bathymodiolus" mauritanicus Cosel from Gulf of Cadiz (NE Atlantic)
- mud volcanoes. *Journal of Shellfish Research*, **27**, 53-61.
- 16 Goffredi S.K, Barry J.P. (2002) Species-specific variation in sulfide physiology between closely
- 17 related Vesicomyid clams. *Marine Ecology Progress Series*, **225**, 227-238.
- 18 Gotelli N.J., Colwell R.K. (2001) Quantifying biodiversity: procedures and pitfalls in the
- measurement and comparison of species richness. *Ecology Letters*, **4**, 379-391.
- 20 Gravel D., Canham C.D., Beaudet M., Messier C. (2006) Reconciling niche and neutrality: the
- continuum hypothesis. *Ecology Letters*, **9**, 399-409.
- 22 Grevemeyer I., Kopf A.J., Fekete N., Kaul N., Villinger H.W., Hessemann M., Wallmann K.,
- 23 Spier V., Gennerich H.H., Muller M., Weinrebe W. (2004) Fluid flow through active

- mud dome Mound Culebra offshore Nicoya Peninsula, Costa Rica: evidence from heat
- 2 flow surveying. *Marine Geology* 207, 145-157.
- 3 Henry, P., Foucher, J.P., Le Pichon, X., Sibuet, M., Kobayashi, K., Tarits, P., Chamot-Rooke, N.,
- Furuta, T., Schultheiss, P., 1992. Interpretation of temperature measurements from the
- 5 Kaiko-Nankai cruise: Modeling of fluid flow in clam colonies. *Earth and Planetary*
- 6 *Science Letters*, **109**, 355-371.
- Hourdez S., Weber R.E., Green B.N., Kenney J.M., Fisher C.R. (2002). Resipatory adaptions in
- 8 a deep-sea orbiniid polychaete from Gulf of Mexico brine pool NR1: metabolic rates and
- 9 hemoglobin structure/function relationship. *Journal of Experimental Biology*, **205**, 1669-
- 10 1681.
- Hourdez, S., Lallier, F. (2007) Adaptations to hypoxia in hydrothermal-vent and cold-seep
- invertebrates. *Reviews in Environmental Science and Technology*, **6**, 143-159.
- Hovland M., Judd A.G. (1988) Seabed Pockmarks and Seepages: Impact on Geology, Biology,
- and the Marine Environment. Graham & Trotman Ltd., London, 293 pp.
- 15 Hurlbert S.H. (1971) The nonconcept of species diversity: a critique and alternative parameters.
- 16 *Ecology*, **52**, 577-585.
- 17 Jerosch, K., Schlüter, M., Foucher, J.P., Allais, A.G., Klages, M., Edy, C., 2007. Spatial
- distribution of mud flows, chemoautotrophic communities, and biogeochemical habitats
- 19 at Hakon Mosby Mud Volcano. *Marine Geology* 243, 1-17.
- 20 Joye S.B., MacDonald I.R., Montoya J.P., Peccini M. (2005) Geophysical and geochemical
- signatures of Gulf of Mexico seafloor brines. *Biogeosciences* 2, 295-309.

- 1 Klauke I., Masson D.G., Petersen C.J., Weinrebe W., Ranero C.R. (2008) Multifrequency
- 2 geoacoustic imaging of fluid escape structures offshore Costa Rica: Implications for the
- quantification of seep processes. Geochemistry Geophysics Geosystems, 9, Q04010.
- 4 Krylova, E.M., Sahling, H., 2006. Recent bivalve molluscs of the genus Calyptogena
- 5 (Vesicomyidae). J Molluscan Studies 72, 359-395.
- 6 Lawrie S.M., McQuaid C.D. (2001) Scales of mussel bed complexity: structure, associated biota
- 7 and recruitment. Journal of Experimental Marine Biology and Ecology, 257, 135-161.
- 8 Le Hir M., Hily C. (2005) Macrofaunal diversity and habitat structure in intertidal boulder fields.
- *Biodiversity and Conservation*, **14**, 233-250.
- Leibold M.A., Holyoak M., Mouquet N., Amarasekare P., Chase J.M., Hoopes M.F. (2004) The
- metacommunity concept: a framework for multi-scale community ecology. Ecology
- 12 Letters, 7, 601-613.
- Lessard-Pilon S., Porter M.D., Cordes E.E., MacDonald I.R., Fisher C.R. (submitted)
- 14 Community composition and temporal change at deep Gulf of Mexico cold seeps. *Deep-*
- 15 Sea Research II.
- Levin L.A. (1992) The problem of pattern and scale in ecology. *Ecology*, **73**, 1943-1967.
- Levin L.A., Ziebis W., Mendoza G.F., Growney V.A., Tryon M.D., Brown K.M., Mahn C.,
- 18 Gieskes J.M., Rathburn A.E. (2003) Spatial heterogeneity of macrofauna at northern
- California methane seeps: influence of sulfide concentration and fluid flow. *Marine*
- 20 *Ecology Progress Series*, **265**, 123–139.
- 21 Levin L.A. (2005) Ecology of cold seep sediments: interactions of fauna with flow, chemistry,
- and microbes. Oceanography and Marine Biology Annual Review, **43**, 1-46.

- Levin L.A., Ziebis W., Mendoza G.F., Growney-Cannon V., Walther S. (2006) Recruitment
- 2 response of methane-seep macrofauna to sulfide and surrounding habitat *Journal of*
- 3 Experimental Marine Biology and Ecology, **330**, 132–150.
- 4 Levin L.A., Mendoza G., Gonzalez J., McMillan P., Thurber A., Cordes E.E. (this issue)
- 5 Diversity of bathyal macrobenthos on the northeastern Pacific margin: the influence of
- 6 methane seeps and oxygen minimum zones. Mar Ecol.
- 7 Luff R., Wallmann K., Aloisi G. (2004) Numerical modeling of carbonate crust formation at cold
- 8 vent sites: significance for fluid and methane budgets and chemosynthetic biological
- 9 communities. *Earth Planet Science Letters*, **221**, 337-353.
- MacArthur R.H., Wilson E.O. (1967) *The theory of island biogeography*. Princeton University
- 11 Press, Princeton.
- MacAvoy S.E., Macko S.A., Carney R.S. (2003) Links between chemosynthetic production and
- mobile predators on the Louisiana continental slope: stable carbon isotopes of specific
- fatty acids. *Chemical Geology*, **201**, 229-237.
- MacDonald I.R., Boland G.S., Baker J.S., Brooks J.M., Kennicutt M.C., Bidigare R.R. (1989)
- Gulf of Mexico hydrocarbon seep communities. II. Spatial distribution of seep organisms
- and hydrocarbons at Bush Hill. *Marine Biology*, **101**, 235-247.
- MacDonald I.R., Reilly II J.F., Guinasso Jr. N.L, Brooks J.M., Carney R.S., Bryant W.A., Bright
- T.J. (1990) Chemosynthetic mussels at a brine-filled pockmark in the northern Gulf of
- 20 Mexico. Science, **248**, 1096-1099.
- 21 Magurran A.E. (1988) Ecological Diversity and its Measurement. Princeton University Press,
- Princeton.

- 1 McMullin E.R. (2003) Phylogeography of deep-sea vestimentiferans and a population genetics
- 2 study of two species, Lamellibrachia luymesi and Seepiophila jonesi, from the Gulf of
- 3 Mexico. PhD thesis. The Pennsylvania State University.
- 4 MEDINAUT/MEDINETH, S.S.P., 2000. Linking Mediterranean Brine Pools and Mud
- 5 volcanism. *EOS*, **81**, 625-632.
- 6 Menot L., Galéron J, Olu K, Caprais J.-C., Crassous P., Khripounoff A., Sibuet M., (this issue),
- 7 Spatial heterogeneity of macro-infaunal communities in and near a giant pockmark area
- 8 in the deep Gulf of Guinea. *Marine Ecology*.
- 9 Mora C., Tittensor D., Myers R.A. (2008) The completeness of taxonomic inventories for
- describing the global diversity and distribution of marine fishes. *Proceedings of the Royal*
- 11 *Society of London B.* **275**, 149-155.
- Moris D.W. (1987) Ecological scale and habitat use. *Ecology*, **68**, 362-369.
- Niemann, H., Losekann, T., de Beer, D., Elvert, M., Nadalig, T., Knittel, K., Amann, R., Sauter,
- E.J., Schluter, M., Klages, M., Foucher, J.P., Boetius, A., 2006. Novel microbial
- 15 communities of the Haakon Mosby mud volcano and their role as a methane sink. *Nature*
- **443**, 854.
- Olu K., Sibuet M., Harmegnies F., Foucher J.-P., Fiala-Médioni A. (1996) Spatial distribution of
- diverse cold seep communities living on various diapiric structures of the southern
- 19 Barbados prism. *Progress in Oceanography*, **38**, 347-376.
- 20 Olu K., Lance S., Sibuet M., Henry P., Fiala-Medioni A., Dinet A. (1997) Cold seep
- 21 communities as indicators of fluid expulsion patterns through mud volcanoes seaward of
- the Barbados Accretionary Prism. *Deep Sea Research* I **44**, 811-841.

- Olu-Le Roy K., Sibuet M., Fiala-Médioni A., Gofas S., Salas C., Marriotti A., Foucher J.-P.,
- 2 Woodside J. (2004) Cold seep communities in the deep eastern Mediterranean Sea:
- 3 composition, symbiosis and spatial distribution on mud volcanoes. *Deep Sea Research*
- 4 Part I: Oceanographic Research Papers, **51**, 1915-1936.
- 5 Olu-Le Roy K., Caprais J.C., Fifis A., Fabri M.C., Galéron J., Budzinski H., Le Ménach K.,
- 6 Khripounoff A., Ondréas H., Sibuet M. (2007a) Cold seep assemblages on a giant
- 7 pockmark off West Africa: spatial patterns and environmental control. Marine *Ecology*
- 8 28, 115–130.
- 9 Olu-Le Roy K., Cosel R.von., Hourdez S., Carney S.L., Jollivet, D. (2007b) Amphi-Atlantic
- 10 cold-seep *Bathymodiolus* species complexes across the equatorial belt. *Deep Sea*
- 11 *Research I* **54**, 1890-1911.
- Olu-Le Roy K., Caprais J.-C., Galéron J., Causse R., von Cossel R., Budzinsky H., Le Ménach
- 13 K., Le Roux C., Levaché A., Khripounoff A., Sibuet M. (2009) Influence of seep
- emission on the non-symbiont-bearing fauna and vagrant species at an active giant
- pockmark in the Gulf of Guinea (Congo–Angola margin). Deep Sea Research II.doi:
- 16 10.1016/j.dsr2.2009.04.017
- Ondréas H., Olu K., Fouquet Y., Charlou J., Gay A., Dennielou B., Donval J., Fifis A., Nadalig
- T., Cochonat P., Cauquil E., Bourillet J., Moigne M., Sibuet M. (2005) ROV study of a
- 19 giant pockmark on the Gabon continental margin. *Geo-Marine Letters*, **25**, 281.
- 20 Pinheiro L.M., Ivanov M.K., Sautkin A., Akhmanov G., Magalhães V.H., Volkonskaya A.,
- Monteiro J.H., Somoza L., Gardner J., Hamouni N., Cunha M.R. (2003) Mud volcanism
- in the Gulf of Cadiz: results from the TTR-10 cruise. *Marine Geology*, **195**, 131-151.

- 1 Prior D.B., Doyle E.H., Kaluza M.J. (1989) Evidence for sediment eruption on deep sea floor,
- 2 Gulf of Mexico. *Science*, **243**, 517-519.
- Rathburn A.E., Levin L.A., Tryon M., Ziebis W., Gieskes J.M., Martin J.B., Pérez M.E., Fodrie
- 4 F.J., Neira C., Mendoza G., McMillan P.A., Adamic J., Kluesner J. (2009) Geological
- 5 and Biological Heterogeneity of the Aleutian Margin (2000-4800 m). *Progress In*
- 6 Oceanography,
- 7 Ricklefs R.E. (2004) A Comprehensive framework for global patterns in biodiversity. *Ecology*
- 8 *Letters*, **7**, 1-15.
- 9 Roberts H.H., Carney R.S. (1997) Evidence of episodic fluid, gas, and sediment venting on the
- nothern Gulf of Mexico continental slope. *Economic Geology*, **92**, 863-879.
- Roberts H.H. (2001) Fluid and gas expulsion on the northern Gulf of Mexico continental slope:
- Mudprone to mineral-prone responses. In: Paull CK, Dillon WP (eds) Natural Gas
- 13 Hydrates: Occurrence, Distribution, and Detection. Geophysical Monograph 124. pp
- 14 145–161. American Geophysical Union, Washington, DC.
- 15 Roberts H.H., Fisher C.R., Bernard B., Brooks J.M., Bright M., Carney R.S., Cordes E.E.,
- Goehring L., Hourdez S., Hunt Jr. J.L., Joye S.M., MacDonald I.R., Morrison C.,
- Niemann H., Potter J., Samarkin V., Shedd W., Telesnicki G., Becker E.L., Bernier M.,
- Bowles M., Kupehik M., Lessard-Pilon S., Petersen C., Petersen J. (2007) ALVIN
- 19 explores the deep northern Gulf of Mexico slope. EOS 88: 341-342.
- 20 Robinson C.A., Bernhard J.M., Levin L.A., Woodin S., Mendoza G.F. (2004) Surficial
- 21 hydrocarbon seep infauna from the Blake Ridge (Atlantic Ocean, 2150 m) and the Gulf
- of Mexico (690-2240 m). *PZNI Marine Ecology.* **25**,313-336

- Sahling H., Rickert D., Lee R.W., Linke P., Suess E. (2002) Macrofaunal community structure
- and sulfide flux at gas hydrate deposits from the Cascadia convergent margin, NE
- 3 Pacific. *Marine Ecology Progress Series*, **231**, 121-138.
- 4 Sahling H., Masson D.G., Ranero C.R., Hühnerbach V., Weinrebe W., Klauke I., Bürk D.,
- 5 Brückmann W., Suess E. (2008) Fluid seepage at the continental margin offshore Costa
- Rica and southern Nicaragua. Geochemistry Geophysics Geosystems, 9, Q05S05
- 7 Sassen R., Joye S., Sweet S.T., DeFritas D.A., Milkov A.V., MacDonald I.R. (1999)
- 8 Thermogenic gas hydrates and hydrocarbon gases in complex chemosynthetic
- 9 communities, Gulf of Mexico continental slope. *Organic Geochemistry*, **30**, 485-497.
- Sassen R., Losh S.L., Cathles III L., Roberts H.H., Whelan J.K., Milkov A.V., Sweet S.T.,
- DeFreitas D.A. (2001) Massive vein-filling gas hydrate: relation to ongoing gas
- migration from the deep subsurface in the Gulf of Mexico. *Marine and Petroleum*
- 13 *Geology*, **18**, 551-560.
- Saunders D.A., Hobbs R.J., Margules C.R. (1991) Biological consequences of ecosystem
- fragmentation: a review. *Conservation Biology*, **5**, 18-32.
- 16 Schlacher T. Williams A., Althaus F., Schlacher- Hoenlinger M. (this issue) High resolution
- seabed imagery as a tool for conservation planning on continental margins. *Marine*
- 18 Ecology.
- 19 Sellanes J., Quiroga E., Neira C. (2008) Megafauna community structure and trophic
- 20 relationships at the recently discovered Concepción Methane Seep Area, Chile, ~36°S.
- 21 *ICES Journal of Marine Science*, **65**, 1102-1111.
- 22 Sibuet M., Olu K. (1998) Biogeography, biodiversity and fluid dependence of deep- sea cold-
- seep communities at active and passive margins. *Deep-Sea Research II*, **45**, 517–567.

- Sibuet M., Olu-Le Roy K. (2002) Cold Seep Communities on Continental Margins: Structure
- and Quantitative Distribution Relative to Geological and Fluid Venting Patterns. In: G.
- Wefer, D.B., D. Hebbeln, B.B. Jorgensen, T. Van Weering (Ed.), Ocean Margin Systems.
- 4 Springer Verlag, Berlin, pp. 235-251.
- 5 Sibuet M., Vangriesheim A. (2009) Deep-sea environment and biodiversity of the West African
- 6 equatorial margin. Deep Sea Research II, [doi:10.1016/j.dsr2.2009.04.015].
- 7 Treude T., Boetius A., Knittel K., Wallmann K., Jørgensen B.B. (2003) Anaerobic oxidation of
- 8 methane above gas hydrates at hydrate ridge, NE Pacific Ocean. *Marine Ecology*
- 9 *Progress Series*, **264**, 1-14.
- 10 Turnipseed M., Jenkins C.D., Van Dover C.L. (2004) Community structure in Florida
- 11 Escarpment seep and Snake Pit (Mid-Atlantic Ridge) vent mussel beds. Marine Biology,
- 12 145, 121-132.
- 13 Ugland K.I., Gray J.S., Ellingsen K.E. (2003) The species-accumulation curve of estimation of
- species richness. *Journal of Animal Ecology*, **72**, 888-897.
- 15 Van Dover C.L., Fry B. (1994) Microorganisms as food resources at deep-sea hydrothermal
- vents. *Limnology and Oceanography*, **39**, 51-57.
- 17 Van Gaever, S., M. Raes, F. Pasotti, and Vanreusel, A. this issue. Spatial scale and habitat-
- dependent diversity patterns in nematode communities in three seep sites along the
- 19 Norwegian margin. *Marine Ecology*.
- Van Gaever S., Moodley L., De Beer D., Vanreusel A. (2006) Meiobenthos at the Arctic Håkon
- 21 Mosby Mud Volcano with a parental caring nematode thriving in sulphide-rich
- sediments. *Marine Ecology Progress Series*, **321**, 143-155.

1	Van Gaever S., Olu K., Derycke S., Vanreusel A. (in press) Metazoan meiofaunal communities
2	at cold seeps along the Norwegian margin: Influence of habitat heterogeneity and
3	evidence for connection with shallow-water habitats. Deep-Sea Research I.
4	Van Gaever, S., M. Raes, F. Pasotti, and Vanreusel, A. this issue. Spatial scale and habitat-
5	dependent diversity patterns in nematode communities in three seep sites along the
6	Norwegian margin Marine Ecology.
7	Van Gaever S., Galéron J., Sibuet M., Vanreusel A. (2009) Deep-sea habitat heterogeneity
8	influence on meiofaunal communities in the Gulf of Guinea. Deep-Sea Research II
9	doi:10.1016/j.dsr2.2009.04.008.
10	Vogt P.R., Gardner J., Crane K. (1999) The Norwegian-Barents-Svalbard (NBS) continental
11	margin: Introducing a natural laboratory of mass wasting hydrates, and ascent of
12	sediment, pore water, and methane. Geo-Marine Letters, 19, 2-21.
13	Washington H.G. (1984) Diversity, biotic and similarity indices: a review with special relevance
14	to aquatic ecosystems. Water Research, 18, 653-694.
15	

Table 1. Sources of habitat heterogeneity at known cold seeps.

	Geological								Biological							
Region	oil seeps	mud volcanoes	salt diapirs	brine pools	gas hydrates	pockmarks	carbonates	organic rich		vestimentiferans	frenulates	bathymodiolids	vesicomyids	other bivalves	mats	
East Pacific																
Aleutian Margin/Trench							Х									
Hydrate Ridge, OR					Х		Х						Х		Х	
Eel River, CA							Х	Χ					Х	Х	Х	
Monterey Bay, CA							Х	Χ		Χ	Х		Χ	Χ	Х	
Southern California	Х	Х			Х		Х	Χ					Χ	Χ	Х	
Guyamas, Mexico	Х							Χ		Χ			Χ		Х	
Costa Rica Margin		Х			Х		Х			Χ		Χ	Χ	Χ	Х	
Peru Margin/Trench								Χ					Χ			
Chile margin					Χ		Х	Х		Χ			X	X		
West Pacific																
Sea of Okhotsk							х				х		х		х	
Kurile Trench					х		х									
Japan Margin					х		х	Х		х		Х				
Japan Trench							Х						Х	Х		
Edison Seamount							Х			Х		Х				
New Zealand					х		х			X	X	х	х	X	X	
<u>Indian Ocean</u>																
Makran, Pakistan		х			х		Х				х		Х		х	
,																

Sunda Arc					x		Х			х		х	X	
East Atlantic														
Häkon Mosby		Х			Х					Х		Х		Х
Storega						Х					Х		Х	Х
Gulf of Cadiz		Х	Х		Х		Х			Х	Х	Х	Х	
Mediterranean		Х		Х		Х			Х		Х	Х		Х
Gulf of Guinea					Х	Х			Х					
Angola Basin	X		X		Х	X	X		Х		Х	Х		X
West Atlantic														
Laurentian Fan								X				Х		Х
Blake Ridge			Х		Х						Х	Х		Х
Gulf of Mexico	Х	Х	Х	Х	Х	Х	Х		Х	Х	Х	Х	Х	Х
Barbados		Х					Х		Х		Х			Х
Brazil	Х							x						

#### Figure Captions.

1

2

3

4

5

6

7

8

9

10

11

12

13

14

15

16

17

18

19

20


21

22

**Figure 1.** Examples of habitat heterogeneity from various seep sites around the world. 1a. Small-scale heterogengeity in a core sample from the Captain Arutyunov mud volcano at approximately 1300 m depth in the Gulf of Cadiz. 1b. Overlapping vestimentiferan tubeworm, vesicomyid clam, and bathymodioline mussel habitats at the seeps from the REGAB pockmark at approximately 3150 m depth on the Congo-Angola Margin. Abundant alvinocarid shrimp and galatheid crabs are seen in the foreground associated with the mussel bed habitat. 1c. Cooccurring bathymodioline mussels and vestimentiferan tubeworms on authigenic carbonates and soft sediments from the cold seeps at approximately 1000 m depth on the Costa Rica Margin. 1d. Adjacent gorgonian coral and vestimentiferan tubeworm habitats (some with epibiotic bacteria) at approximately 500 m depth in the Gulf of Mexico. Figure 2. Conceptual diagram illustrating biological, biogeochemical, and geological processes creating habitat heterogeneity at seeps. Figure 3. Rate of taxon accumulation across habitats. CA & OR margin macrofauna include species-level data from near-seep sediments, vesicomyid clam beds, oxygen minimum zones, bacterial mats, and background sediments. Gulf of Mexico macrofauna include specieslevel data from vestimentiferan tubeworm aggregations, mussel beds, and scleractinian coral habitats. Gulf of Guinea nematodes are genera-level data from seep, transition, canyon, and control sediments. Haakon Mosby mud volcano samples are also genus-level nematode meiofauna from bacterial mats, siboglinid-associated sediments from the outer rim of the volcano, and control sediments. The greatest relative diversity response to habitat heterogeneity was found in Gulf of Mexico habitats, and the slowest increase in the rate of species

- 1 accumulation with increased habitat heterogeneity was found in the nematode fauna of the
- 2 Haakon Mosby mud volcano.
- Figure 4. Rate of species accumulation across habitats for meiofaunal orders sampled
- 4 from the Norwegian Margin and Gulf of Guinea. Habitats include seep sediments, siboglinid
- 5 sediments, bacterial mats, canyon sediments, seep-canyon transition, and control sediments from
- 6 both regions. This figure demonstrates that at higher levels of taxonomic rsolution, the majority
- of the diversity of the community may be captured by sampling across only two of these habitat
- 8 types, and adding additional habitats only slightly increases the rate at which orders are
- 9 accumulated.
- Figure 5. Temporal and spatial scales of factors that influence habitat heterogeneity at
- 11 cold seep sites.

# 1 Figure 1.



### 1 Figure 2.

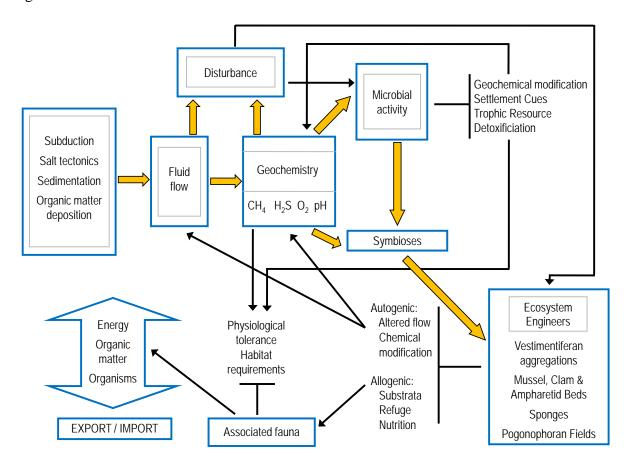
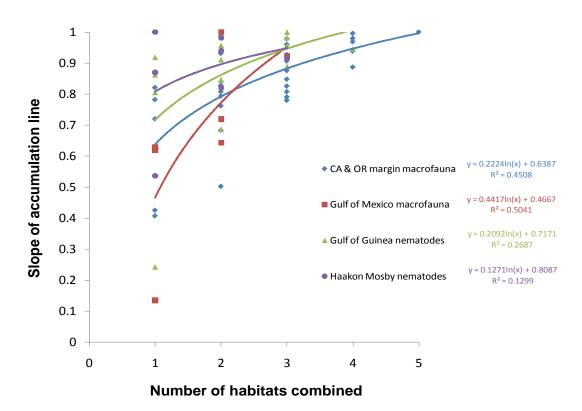
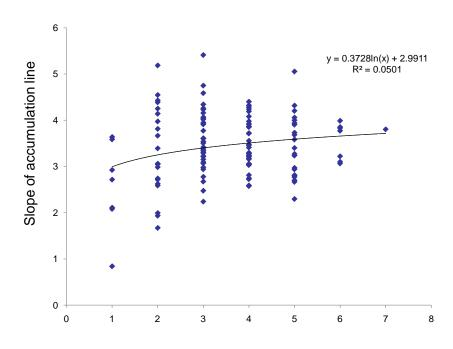


Figure 3.





### Figure 4.



Number of habitats combined

## 1 Figure 5.

