GENETIC IMPROVEMENT AND SELECTION IN SHELLFISH: A REVIEW BASED ON OYSTER RESEARCH AND PRODUCTION

P. BOUDRY
M. BARRÉ
A. GÉRARD
IFREMER- LABORATOIRE DE
GÉNÉTIQUE, AQUACULTURE &
PATHOLOGIE (GAP)
BP 133
17390 LA TREMBLADE, FRANCE

SUMMARY - Despite the economic importance of shellfish, genetic improvement has not yet had a great impact on these species. Shellfish farming is traditionally based on wild species whose natural populations are often overexploited and do not fulfill market demand. Up to now, the most effective answer to disease problems or for the improvement of productivity has been the introduction of new species. However, the introduction of new species is constrained by their ecological impact and is also limited by the availability of suitable species. Genetic improvement of local species should therefore be of great importance as a viable alternative for the long term sustainability of the shellfish industry. The different approaches to genetic improvement include polyploidization, hybridization and selection. Polyploidization has the most potential for immediate application to commercial breeding as triploid induction has already been achieved for many shellfish species. Comparative performance of triploids versus diploids has been studied in detail in oysters: triploids show better growth performances due to a reduced reproductive output and reduced energy requirement associated with greater heterozygosity. Hybridizations among species can also be a source of novelty, but interspecific hybrids often show reduced performance compared to their parents. Experimental breeding programs for disease resistance or growth performance show that heritable variation exists for these traits and that genetic improvement can be achieved by selection. At present, these breeding programs have yet to reach a scale enabling proper genetic diversity management, multi-site testing or effective improvement of the commercial stocks. Public research institutes, commercial bivalve hatcheries and shellfish farmers should cooperate to adopt selective breeding programs as an integral part of the husbandry of shellfish species.

Key words: Oyster, introduction, polyploidy, hybridization, selective breeding

RESUME - "Amélioration génétique et sélection chez les mollusques : une revue basée sur la recherche et les productions ostréicoles." Malgré leur importance économique, l'amélioration génétique des espèces conchylicoles n'a encore eu que peu d'impact. La conchyliculture est traditionnellement basée sur l'exploitation d'espèces sauvages, dont les populations naturelles sont souvent

surexploitées et ne parviennent pas toujours à satisfaire les demandes du marché. Jusqu'à présent, l'introduction de nouvelles espèces a été le moyen le plus efficace pour contrer les problèmes de maladies ou pour augmenter la productivité. Mais ces introductions sont limitées par leurs impacts écologiques et la faible disponibilité en espèces bien adaptées. L'amélioration génétique des espèces locales represente donc une composante importante de la pérennité des productions conchylicoles. Polyploïdisation, hybridation et sélection sont trois approches possible pour l'amélioration génétique. La polyploïdisation est la plus immédiatement applicable, car les méthodes d'obtention de triploïdes sont désormais disponibles chez de nombreuses espèces. Les performances comparées d'huîtres diploïdes et triploïdes ont été étudiées en détail : les triploides présentent une croissance supérieure, due à un effort reproducteur réduit et à un meilleur bilan energétique. Les hybridations entre espèces sont une source possible de nouveauté biologique, mais les hybrides interspécifiques montrent souvent des performances moins bonnes que leurs parents. Des programmes expérimentaux de sélection, pour la résistance aux maladies ou pour les performances de croissance, montrent qu'il existe de la variabilité génétique pour ces caractères et qu'ils pourraient être améliorer par sélection. A ce jour, ces programmes de sélection n'ont pas encore atteint l'ampleur qui permettrait une bonne gestion de la variabilité génétique, des tests multi-sites, et un impact significatif sur les productions commerciales. Les instituts publics de recherche, les écloseurs et les producteurs doivent coopérer pour que l'amélioration génétique deviennent partie intégrante de la gestion des cheptels des espèces conchylicoles.

Mots-clés: Huîtres, introduction, polyploidie, hybridation, selection.

INTRODUCTION

Shellfish farming is of major importance in marine aquaculture (Table 1). Despite this economic importance, genetic improvement has not yet had a great impact on shellfish species (except in localized areas, e.g. in parts of North America). Traditionally shellfish farming is based on wild species whose natural populations are often overexploited and do not fulfill market demand. In order to counter disease problems or to improve productivity, different approaches may be followed, principally:

- 1- Introduction of new species. Suitable species need to be identified and their ecological impact should be carefully assessed.
- 2- Development of polyploids. The performance of triploids needs to be compared with that of diploid siblings.
- 3- Hybridization between species. Some between-species crosses are reported, but few data are available on their performance or fertility.
- 4- Selection. Heritable variation must be demonstrated for traits such as disease resistance or growth performance.

In this paper, we present a review of these different approaches in shellfish, and develop examples based on oyster research and production.

Table 1. World aquaculture production of major marine bivalve species (world production > 5000 mt) (Source FAO, 1996).

	Species	World production in 1994 (mt)	Main countries of production in 1994 (> 2000 mt)
mussel	Mytilus crassitesta	39700	Korea Rep.
mussei	Mytilus chilensis	9500	Chile
	Mytilus edulis	325500	Canada, France, Germany,
	Wythas caans	020000	Ireland, Netherlands, Spain,
			Sweden, United-Kingdom
	Mytilus smaragdinus	38500	Philippines, Thailand
	Mytilus	108800	France, Greece, Italy, South
	galloprovencialis	100000	Africa
	Mytilus canaliculus	47000	New Zealand
oyster	Ostrea edulis	5800	Spain, France
0,010.	Crassostrea gigas	1237400	Australia, Canada, China,
	2.4.2.2.4.4.9.9.9.4.		France, Japan, Korea Rep.,
			New Zealand, U.S.A.
	Crassostrea virginica	89700	Canada, Mexico, U.S.A.
	Saccostrea	24700	Australia
	commercialis		
	Crassostrea iredalei	11600	Philippines
scallop	Pecten yessoensis	1025900	China, Japan
	Argopecten	59100	Chili
	purpuratus		
clam	Arca spp	93700	Korea Rep
	Anadara granosa	134900	China, Korea Rep, Malaysia,
			Thailand
	Ruditapes	6900	Spain, Portugal
	decussatus		
	Ruditapes	542200	China, Korea Rep., USA
	philippinarum		
	Mercenaria	27500	Asia, USA
	mercenaria		

INTRODUCTION OF NEW SPECIES

The introduction of new species for bivalve shellfish aquaculture has occurred frequently in the past. The best-known cases of introduction and implantation of new populations of molluscs are relatively recent, taking place this century. The most significant introductions have been reviewed by Chew (1990) and Grizel (1996). Among them, the Pacific oyster (*Crassostrea gigas*) is well known throughout the world (Lannan, 1972) because of its adaptability to a wide range of environments and its fast-growing ability. Originating from Japan, it is now of great importance on the Pacific coast of North America (major imports of seed occurred from 1920 to 1930, and again after World War II), in Australia, New Zealand and Europe (Grizel and Héral, 1991). In Europe, the Pacific oyster (*Crassostrea gigas*) with the Manila clam (*Ruditapes*

philippinarum) are the most significant examples of introduced exotic species (Table 2).

Table 2. Marine bivalve introductions which had a significant impact on aquaculture.

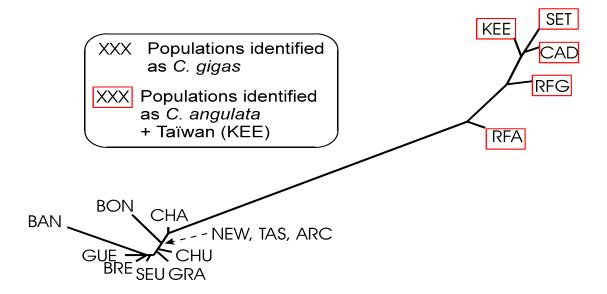
	Species	Origin	Country
oysters	Crassostrea gigas	Japan	North America: 1912 (voluntary)
			Australia: 1950 (voluntary)
			France: 1971 (voluntary)
			New Zealand: 1971 (unintentional)
	Ostrea edulis	Europe	North America: 1949 (voluntary)
scallops	Argopecten irradians	U.S.A	China: 1981 (voluntary)
clams	Ruditapes philippinarum	Japon	France: 1973 (voluntary)

C. angulata and C. gigas: an example of two introductions of an alien species into Europe

Crassostrea angulata, known as the Portuguese oyster, was introduced into France from Portuguese populations in 1868, and became a major species for the oyster industry in Europe (cultivated mainly along the French Atlantic Coast) until the 1970's. From 1967 to 1972, Portuguese oysters became affected by a viral disease. In 1970 a decision was taken to conduct a massive introduction of Crassostrea gigas, in order to counter the crisis and sustain the industry with the substitute species. The oysters were brought from British Colombia (Canada) and Japan. Their implantation was a success and local oyster industry quickly recovered (Grizel and Héral, 1991). Populations presumed to be Crassostrea angulata have remained only along the southern coasts of Portugal and Spain. These populations could be of interest in terms of genetic resources and the basis of their relatedness with C. gigas should be investigated to provide a firm background for exploitation of any useful characters.

The presence of these two conspecific taxa on opposite sides of the world, C. gigas in Japan and C. angulata in Portugal, poses the question of their true origin. The restriction-fragment length polymorphism of PCR-amplified mitochondrial DNA fragments was used to examine genetic differentiation between Portuguese oyster (Crassostrea angulata) and Pacific oyster (Crassostrea gigas) populations. Samples were collected from populations identified as C. gigas and from populations located in southern Portugal and Spain, identified as C. angulata. Among the 6 observed haplotypes, one was commonly observed in populations identified as C. gigas while another one was most frequent in populations identified as C. angulata. The analysis of haplotype diversity among populations showed that samples from southern Portugal and Spain cluster with the Taiwanese sample (Fig. 1). These results indicate Taiwan as the possible origin of European C. angulata populations. The ability to differentiate between these two previously indistinguishable taxa allowed us to identify a mixed population in Portugal. These results open new perspectives for the study of characters previously described as varying between *C. gigas* and *C. angulata*, such as growth performances and disease susceptibility.

Figure 1. Neighbor-joining tree summarizing the genetic relationships among populations, based on the nucleotide divergence matrix for mtDNA PCR-RFLP analysis among 16 cupped oyster populations (total number of oysters studied = 253). 6 Haplotypes were observed for the cytochrome oxidase C subunit I gene digested with four polymorphic endonucleases.



POLYPLOIDIZATION

The induction of triploidy has been reported in mussels Mytilus galloprovincialis (Kiyomoto et al., 1996), M. edulis (Yamamoto and Sugawara, 1988), M. chilensis (Toro and Sastre, 1995), oysters Ostrea edulis (Gendreau and Grizel, 1990; Hawkins et al., 1994), Saccostrea commercialis (Nell et al., 1994), Crassostrea gigas (Allen and Bushek, 1992; Allen et al., 1986; Desrosiers et al., 1993), C. virginica (Barber et al., 1992), pearl oysters Pinctada fucata (Durand et al., 1990), P. martensii (Jiang et al., 1993), scallops Pecten maximus and clams Tapes dorsatus (Nell et al., 1995), Tapes philippinarum (Utting and Child, 1994), Mercenaria mercenaria. Triploidy is generally induced in fertilised eggs at meiosis I or meiosis II by the suppression of polar body I or polar body II formation. The most frequently used method is based on treatment of fertilised eggs using cytochalasin B. Other protocols are based on pressure shock, heat shock, and chemical treatment using 6dimethylaminopurine (6-DMAP) (Desrosiers et al., 1993). An alternative method is based on the mating of tetraploids and diploids to obtain all-triploid stocks (Guo et al., 1996). Tetraploids have been obtained in C. gigas (Guo and Allen, 1995; Guo et al., 1994) and M. galloprovincialis (Komaru et al., 1995; Scarpa et al., 1993).

The higher performance of triploids over diploids can be explained by two factors:

- 1- Triploidy induces sterility or reduced gametogenesis. The energy normally allocated to reproduction can then be reallocated to growth. Consequently, reserves are accumulated as glycogen and are not transformed into unpalatable lipids (e.g. in *Saccostrea commercialis*: Cox et al., 1996, in *Mytilus galloprovincialis*: Kiyomoto et al., 1996, in *Mercenaria mercenaria*: Eversole et al., 1996, in *Crassostrea gigas*: Goulletquer et al., 1996).
- 2- Triploidy potentially induces higher mean heterozygosity, a character which has been shown to be positively correlated with growth in many shellfish species (for a review see Zouros, 1987, but also Britten, 1996). Indeed, in *Ostrea edulis*, Hawkins *et al.*, (1994) report faster growth in meiosis I triploids than in meiosis II triploids or in their diploid siblings.

Comparative performance of triploid and diploid *C. gigas*: a multi-site field experiment.

A multi-site comparative study of performance of triploid and diploid oysters was initiated by IFREMER in 1992. Triploid and diploid sibling oysters were produced in the hatchery in 1992. The triploidy level in the triploid stock was above 90%, as estimated by image analysis (Gérard *et al.*, 1994). These oysters were tested in 4 French sites from spring 1993 to late autumn 1994. The main results of the multi-site field experiment are summarized in Table 3 (Gérard, 1994; Gérard *et al.*, in prep). The mean individual total weight was significantly higher in triploids compared with diploids in all sites. There was a clear north-to-south cline for the difference in total weight from Port-en-Bessin in the North through Marennes-Oléron and Arcachon to Thau Lagoon in the South. This result could be due to a positive correlation between summer temperature and reproductive effort in this species. The limited gametogenesis in triploid versus diploid oysters leads to a higher glycogen content and lower lipid content during the summer period. These characteristics give triploid oysters a much better quality of flavour in summer.

Table 3: Comparative performance of triploid versus diploid *C. gigas* in 4 French sites.

	North	←		Site	es			South
	Port-en	-Bessin	Marenr Oléron	nes-	Arcach	on	Thau la	agoon
	2N	3N	2N	3N	2N	3N	2N	3N
Number of oysters studied	1200	1200	1200	1200	1500	1500	750	750
mean individual total weigth (g)	109	132	59	77	90	122	139	192
3N <i>versus</i> 2N individual total weight (%)	121	1.1%	130	0.5%	135	5.6%	13	8.1%
Survival in the field (%)	90.0	79.0	71.9	76.7	74.4	68.0	94.8	95.4
Glycogen content (% of dry weight) (July 94)	/	/	0.5	8.4	/	/	0.64	5.4
Lipid content (% of dry weight) (July 94)	/	/	14.0	11.2	/	/	13.4	10.9

HYBRIDIZATION

Studies on between-species hybridization fall into two groups:

- 1- Hybridization between species with adjacent natural geographic distrubutions: In this case, most of the studies deal with the maintenance of hybrid zones (e.g. quantification of gene flow and fitness of hybrids). The best documented cases concern hybridization of *Mytilus edulis x M. galloprovincialis* (Hybrid zone: France) (Coustau *et al.*, 1991; Gardner, 1995; Gardner, 1994; Sanjuan *et al.*, 1994) and *Mercenaria mercenaria x M. campechiensis* (Hybrid zone: Florida, USA) (Bert *et al.*, 1993, Arnold *et al.*, 1996).
- 2- Hybridization between closely related species following introduction to new geographic areas, or experimental crosses: these cases are poorly documented, mainly due to the lack of suitable genetic markers. When such markers exist, they provide tools for assessing hybrid status (e.g. *C. gigas* x *C. virginica*: Allen *et al.*, 1993).

In cupped oysters, inter-specific hybridization has been reviewed by Gaffney and Allen (1993). Table 4 presents the present knowledge about hybridization ability among *Crassostrea* species. There is little information about the performance or fertility of these hybrids, but in most cases, inter-specific hybrids show intermediate or reduced performance compared with their parents (Allen, pers. com.; personal observations). Some of these cross-compatible

taxa are presently sympatric (e.g. *C. gigas* and *C. sikamea* along the west coast of the USA; *C. gigas* and *C. angulata* in southern Europe), which might already have led to spontaneous hybridization in the wild.

Table 4: Hybridization among *Crassostrea* species (according to Gaffney and Allen, 1993; and personal results).

	C. gigas	C. rivularis	C. angulata	C. sikamea	C. virginica
C. gigas		FLH	FLH	FLH	FX
C. rivularis			FL?	FL?	FX
C. angulata				FLH	FX
C. sikamea					FX

F = fertilization; L = viable larvae; H = viable hybrids; X = result reported as negative

SELECTION

Many experimental breeding programs show that heritable variation exists for traits of interest, and that genetic improvement can be achieved by selection (Table 5 shows results obtained for oysters).

Table 5: Review of experimental breeding programs in oysters. (* FS = full sib).

Authors	Species	Methods	Main results
(Lannan, 1972)	C. gigas	comparison of	Heritability for 14 traits related to growth
		11 FS* families	(e.g. total weight at 18 mo, $h^2 = 0.37$
		1 generation	0.2)
(Beattie et al.,	C. gigas	comparison of	Progress in resistance to summer
1980)		13 FS* families	disease
		1 generation	
(Toro and	O. edulis	Mass selection	Realized heritability for live weight and
Newkirk, 1990)		1 generation	shell length (e.g. at 18 mo, $h^2 = 0.19$ 0.07)
(Toro and	T. chilensis	Mass selection	Realised heritability for decreasing shell
Newkirk, 1991)		1 generation	length: $h^2 = 0.34 \ 0.12$
(Toro <i>et al.,</i>	T. chilensis	Mass selection	Realized heritability for shell length and
1995)		1 generation	live weight (at 27 mo, $h^2 = 0.43 \ 0.18$)
•	S. commercialis	Mass selection	Progress in testing methods
1996)		2 generations	
(Newkirk and	O. edulis	Mass selection	Progress in live weight at the first
Haley, 1982)		2 generations	generation, lack of response to selection
(Newkirk and			in the second generation due to loss of
Haley, 1983)			variability

In most studies, the results are based on a single generation of selection, and the genetic variability in the selected populations is sometimes limited. Furthermore, in most studies, improper control of the environmental variation leads to reduced heritability values.

Selection for bonamiosis resistance in the flat oyster Ostrea edulis

Flat oyster production has decreased drastically in Europe since the late 1970's following the accidental introduction of 2 parasites, *Bonamia ostreae* and *Martelia refringens* (Renault, 1996).

Natural selection has not yet lead to economically significant tolerance levels. This might be due to the fact that spontaneous infestation only induces heavy mortalities in 3 to 4-year old oysters. Because the farmers reduce losses by selling their stocks before the age of 3, and because in France the spat most probably comes from cultivated parents, the heavy infestations have not led to strong selection pressures. In 1985, a program was initiated to select for bonamiosis resistance based on:

- 1- The fact that bonamiosis is present in all production sites while marteliosis is only present in estuaries.
- 2- The ability to purify the *Bonamia* parasite and to infect oysters (not yet available for marteliosis), which enables the selection cycle to be shortened.

Mass-mating of a large number (>40) of individuals older than 3 years were performed in 1985 to produce G1 populations, on which mass-selection was applied. The oysters were grown for five years in a heavily *Bonamia*-infested area (Baie de Quiberon, Brittany, France), and parents for the following generation were selected from among the survivors. A second ("S89-G1-non inoc") and a third ("S89-G1-inoc") G1 populations were initiated in 1989 (S89-G1-inoc descending from a mass-mating of a group of *Bonamia*-inoculated parents). Table 6 presents the main characteristics of 3 populations of flat oysters under selection. Selected individuals from each population were crossed by pair in 1995 in order to generate 73 full-sib families.

Table 6: Main characteristics of 3 populations of flat oysters under selection.

	Selected populations				
	Pop 85	Pop 89 non-inoc	Pop 89 inoc		
Mass selection	cycle 1 (85-90) no inoculation		cycle 1 (1988) by inoculation		
	cycle 2 (90-95) no inoculation	cycle 1 (89-95) no inoculation	cycle 2 (89-95) no inoculation		
Combined individual	cycle 3 (95-98)	cycle 2 (95-98)	cycle 3 (95-98)		
and full-sib family selection	by inoculation	by inoculation	by inoculation		
Number of parents used in 1995	58	32	24		

The level of susceptibility to *Bonamia* in the selected populations, and that of the crosses were tested both by natural infection in heavily infested areas, and by laboratory inoculations. The performances observed in the different trials could not be compared directly, because the survival in the wild was tested under different conditions and controls came from different sources.

Hence realized heritabilities cannot yet be calculated. But all the trials do show higher survival of the selected populations compared with their respective controls (survival in the selected populations was 1.04 to 4.54 times higher than the control populations), as well as lower prevalence in the selected populations tested in the wild (Naciri *et al.*, in press). This indicates genetic diversity and genetic improvement for this trait.

As pointed out by Newkirk and Haley (1982), mass-mating in *Ostrea edulis* does not enable us to know the effective number of parents and the quantitative contribution of each. Recent microsatellite analyses (Naciri *et al.*, 1995) on the selected individuals used as parents for the full-sib families in 1995 show that the real number of founders of the three populations above can be estimated to be 15, 10 and 3 respectively (Launey *et al.*, in prep). In 1995, 97 full-sib families were produced, and the selection program was shifted to a combined within and between-families selection scheme. Structuring the population in full-sib families will enable the calculation of heritability estimates for several traits such as resistance and growth, as well as a proper management of the genetic drift and of inbreeding.

CONCLUSION

Past introductions of shellfish species have had a important economical impact. Their ecological impact on the local environment has not been assessed precisely, but the displacement of related local species of economic interest has been observed in several occasions (Coleman, 1986; Héral, 1986; Goulletquer and Héral, 1997). Several other reasons can be listed that make introductions of exotic species of aquacultural interest less likely in the future:

- 1- Growing environmental awareness.
- 2- Numerous examples of environmental and economic nuisance due to accidental introductions of wild marine pests (Gruet *et al.*, 1976; Coleman, 1986).
- 3- The risk of introducing exotic diseases with catastrophic consequences on local cultivated shellfish species, for example the parasite *Bonamia ostreae* transfered from the New Zealand flat oyster *Tiostrea chilensis* to the European flat oyster *Ostrea edulis* via introduced stocks of *Ostrea edulis* from the USA (Hine, 1996).
- 4- The introduction of the most interesting species in terms of growth potential (Crassostrea gigas, Ruditapes philippinarum) has already been done, either intentionally or accidentally. A potential still exists however for the introduction of fast-growing Pectinideae species, like Argopecten irradians or Patinopecten yessoensis, into Europe.

While their introduction into new cultivation areas is unlikely in the future, shellfish species related to cultivated species may still contribute genes of interest, if they are at least partially cross-compatible. This could be exploited in the future with the genus *Crassostrea*: *C. virginica* is susceptible to MSX while *C. gigas* is not (Allen *et al.*, 1993), *C. rivularis* (= *C. ariakensis*) is susceptible to

bonamiosis while *C. gigas* is not (Renaud et al., 1995, Cochennec et al., in press).

Protocols for triploidy induction were published in the 80's, and the superiority of triploids over diploids has been experimentally and economically verified in many cases, although triploids have had little economic importance in Europe to date compared with in the USA. This can probably be attributed to the lower market share of hatchery spat compared to natural spat in Europe. But the use of triploidy in oysters is developing progressively. Further progress should be obtained in the future with the adoption of less toxic protocols using 6-DMAP instead of Cytochalasin-B (Desrosiers *et al.*, 1993), or with the development of tetraploid strains. As it has recently been shown that triploids can produced by crossing diploids with tetraploids (Guo *et al.*, 1996), this new method will provides 100% triploid progenies without the use of toxic chemicals.

While the use of triploidy gives improvement with a single step, further progress can only be provided by selection. This aspect of genetic improvement is the least advanced scientifically or technically in shellfish for the moment. It is clear that breeding programs have not yet reached a scale enabling proper genetic diversity management, multi-site testing or effective improvement of the commercial stocks. They have remained experimental programs aimed at evaluating the possibility of selection for traits such as growth or disease resistance, but this selection in itself has not yet started. Articles reporting experimental adaptations of cultivation (Sheridan *et al.*, 1996) and breeding practices (Newkirk, 1986) for selection are few, as are articles on selection methods.

Only with the support of the shellfish-farming community will selection programs be able to get past the experimental stage and reach an economic scale, as in the USA, "Molluscan Broodstock Program" (Hedgecock *et al.*, 1997). This is far from being the case in Europe. Public research institutes, commercial bivalve hatcheries and shellfish farmers should cooperate to adopt selective breeding programs as an integral part of the husbandry of shellfish species.

REFERENCES

- Allen, S.K. and Bushek, D. (1992). Large-scale production of triploid oysters, *Crassostrea virginica* (Gmelin), using stripped gametes. *Aquaculture* 103: 241-251.
- Allen, S.K., Downing, S.L., Chaiton, J. and Beattie, J.H. (1986). Chemically and pressure-induced triploidy in the pacific oyster *Crassostrea gigas*. *Aquaculture* 57: 359-360.
- Allen, S.K., Gaffney, P.M., Scarpa, J. and Bushek, D. (1993). Inviable hybrids of *Crassostrea virginica* (Gmelin) with *C. rivularis* (gould) and *C. gigas* (thunberg). *Aquaculture* 113: 269-289.

- Arnold, W.S., Bert, T.M., Marelli, D.C., Cruzlopez, H. and Gill, P.A. (1996). Genotype specific growth of hard clams (genus *Mercenaria*) in a hybrid zone variation among habitats. *Mar. Biol.* 125: 129-139.
- Barber, B.J., Mann, R. and Allen, S.K. (1992). Optimization of triploid induction for the oyster *Crassostrea virginica* (Gmelin). *Aguaculture* 106: 21-26.
- Beattie, J.H., Chew, K.K. and Hershberger, W.K. (1980). Differential survival of selected strains of Pacific oysters (*Crassostrea gigas*) during summer mortality. *Proc. Nat. Shellfish. Assoc.* 70: 184-189.
- Bert, T.M., Hesselman, D.M., Arnold, W.S., Moore, W.S., Cruzlopez, H. and Marelli, D.C. (1993). High-frequency of gonadal neoplasia in a hard clam (*Mercenaria* spp) hybrid zone. *Mar. Biol.* 117: 97-104.
- Britten, H.B. (1996). Meta-analyses of the association between multilocus heterozygosity and fitness. *Evolution* 50: 2158-2164.
- Chew, K.K. (1990). Global bivalve shellfish introductions. *World Aquaculture* 21: 9-15.
- Cochennec, N., Renault, T., Boudry, P., Cholet, B. and Gérard A. *Bonamia*-like in the suminoe oyster, Crassostrea rivularis (Gould) reared in France. *Dis. Aquat. Org.* In press.
- Coustau, C., Renaud, F. and Delay, B. (1991). Genetic-characterization of the hybridization between *Mytilus edulis* and *Mytilus galloprovincialis* on the atlantic coast of France. *Mar. Biol.* 111: 87-93.
- Coleman, N. (1986). A review of introductions of the Pacific oyster (*Crassostrea gigas*) around the world and a discussion of the possible ecological consequences of introducing the species into Victoria, Australia. Technical Report No. 56, Marine Science Laboratories, Department of Conservation Forest & Lands Fisheries and Wildlife Service, Queenscliff, Australia.
- Cox, E.S., Smith, M.S.R., Nell, J.A. and Maguire, G.B. (1996). Studies on triploid oysters in Australia .6. gonad development in diploid and triploid sydney rock oysters Saccostrea commercialis (Iredale and Roughley). J. Exp. Mar. Biol. Ecol. 197: 101-120.
- Desrosiers, R.R., Gerard, A., Peignon, J.M., Naciri, Y., Dufresne, L., Morasse, J., Ledu, C., Phelipot, P., Guerrier, P. and Dube, F. (1993). A novel method to produce triploids in bivalve mollusks by the use of 6-dimethylaminopurine. *J. Exp. Mar. Biol. Ecol.* 170: 29-43.
- Durand, P., Wada, K.T. and Komaru, A. (1990). Triploidy induction by caffeine-heat shock treatments in the japanese pearl oyster *Pinctada fucata martensii*. *Nippon Suisan Gakkaishi-Bulletin Of The Japanese Society of Scientific Fisheries* 56: 1423-1425.

- Eversole, A.G., Kempton, C.J., Hadley, N.H. and Buzzi, W.R. (1996). Comparison of growth, survival, and reproductive success of diploid and triploid *Mercenaria mercenaria*. *J. Shell. Res.* 15: 689-694.
- FAO, Fishery Information, Data and Statistics Unit (1996). Aquaculture production statistics 1985-1994. FAO Fisheries Circular No. 815, revision 8., Rome.
- Gaffney, P.M. and Allen, S.K. (1993). Hybridization among *Crassostrea* species a review. *Aquaculture* 116: 1-13.
- Gardner, J.P.A. (1994). The structure and dynamics of naturally-occurring hybrid *Mytilus edulis* Linnaeus, 1758 and *Mytilus galloprovincialis* Lamarck, 1819 (bivalvia, mollusca) populations review and interpretation. *Arch. Hydrobiol.* 99: 37-71.
- Gardner, J.P.A. (1995). Developmental stability is not disrupted by extensive hybridization and introgression among populations of the marine bivalve mollusks *Mytilus edulis* (L.) and *Mytilus galloprovincialis* (Lmk.) from southwest england. *Biol. J. Linn. Soc.* 54: 71-86.
- Gendreau, S. and Grizel, H. (1990). Induced triploidy and tetraploidy in the european flat oyster, *Ostrea edulis* L. *Aquaculture* 90: 229-238.
- Gérard, A. (1994). Spécificités des mollusques, conditions de mise en oeuvre chez l'huître creuse *Crassostrea gigas* à l'echelle de l'écloserie et premiers résultats de terrain. In *Proc. Methodes et techniques pour l'amélioration génétique en aquaculture*, Bordeaux, 1994, Association pour le développement de l'aquaculture, publication No. 44, pp. 107-121.
- Gérard, A., Naciri, Y., Peignon, J.M., Ledu, C., Phelipot, P., Noiret, C., Peudenier, I., and Grizel, H. (1994). Image analysis: a new method for estimating triploidy in commercial bivalves. *Aquac. Fisheries Manag.* 25: 697-708.
- Goulletquer, P., Joly, J.P., Gérard, A., LeGagneur, E., Moriceau, J., Peignon, J.M., Heurtebise, S. and Phelipot, P. (1996). Performance of triploid Pacific oysters *Crassostrea gigas* (Thunberg) reared in high carrying capacity ecosystem: survival, growth and proximate biochemical composition. *Haliotis* 25: 1-12.
- Goulletquer, P., Héral,M. (1997). Marine molluscan production trends in France: from fisheries to aquaculture. in Fisheries to Aquaculture, U.S. Dep. Commer., NOAA Tech Rep. NMFS 129, pp. 137-164.
- Grizel, H. (1996). Some examples of the introduction and transfer of mollusk populations. *Rev. Sci. Tech Off. Int. Epiz* 15: 401-408.
- Grizel, H. and Héral, M. (1991). Introduction into France of the Japansese oyster (*Crassostrea gigas*). *J. Cons. Int. Explor. Mer* 47: 399-403.

- Gruet, Y., Heral, M. and Robert, J.M. (1976). Premières observations sur l'introduction de la faune associée au naissain d'huîtres portugaises *C. gigas* Th. importé sur la côte Atlantique française. *Cah. Biol. Mar.* 17: 173-184.
- Guo, X.M. and Allen, S. (1995). The successful induction of tetraploidy in the pacific oyster *Crassostrea gigas* (Thunberg). *Aquaculture* 137: 152-153.
- Guo, X.M., Debrosse, G.A. and Allen, S.K. (1996). All-triploid pacific oysters (*Crassostrea gigas* Thunberg) produced by mating tetraploids and diploids. *Aquaculture* 142: 149-161.
- Guo, X.M., Hershberger, W.K., Cooper, K. and Chew, K.K. (1994). Tetraploid induction with mitosis-i inhibition and cell-fusion in the pacific oyster (*Crassostrea gigas* thunberg). *J. Shell. Res.* 13: 193-198.
- Hawkins, A.J.S., Day, A.J., Gerard, A., Naciri, Y., Ledu, C., Bayne, B.L. and Heral, M. (1994). A genetic and metabolic basis for faster growth among triploids induced by blocking meiosis-I but not meiosis-II in the larviparous european flat oyster, *Ostrea edulis* L. *J. Exp. Mar. Biol. Ecol.* 184: 21-40.
- Hedgecock, D., Langdon C., Blouin M. and S.K. Jr. Allen (1997). Genetic improvement of cultured Pacific oysters by selection. Special Report No. 986, Agricultural Experiment Station, Oregon State University.
- Héral, M. (1986). L'ostréiculture française traditionnelle. In *Aquaculture*, 1986, Barnabé, G. (ed). Lavoisier, Paris, pp 345-390.
- Hine, P.M. (1996). The ecology of *Bonamia* and decline of bivalve mollusks. *N.Z. J. Ecol.* 20: 109-116.
- Jiang, W.G., Li, G., Xu, G.Q., Lin, Y.G. and Qing, N. (1993). Growth of the induced triploid pearl oyster, *Pinctada martensii* (D). *Aquaculture* 111: 245-253.
- Kiyomoto, M., Komaru, A., Scarpa, J., Wada, K.T., Danton, E. and Awaji, M. (1996). Abnormal gametogenesis, male dominant sex-ratio, and sertoli- cell morphology in induced triploid mussels, *Mytilus galloprovincialis*. *Zool. Sci.* 13: 393-402.
- Komaru, A., Scarpa, J. and Wada, K.T. (1995). Ultrastructure of spermatozoa in induced tetraploid mussel *Mytilus galloprovincialis* (Lmk). *J. Shell. Res.* 14: 405-410.
- Lannan, J.E. (1972). Estimating heritability and predicting response to selection for the Pacific oyster, *Crassostrea gigas*. *Proc. Nat Shellfisheries Assoc.* 62: 62-66.
- Naciri, Y., Vigouroux, Y., Dallas, J., Desmarais, E., Delsert, C. and Bonhomme, F. (1995). Identification and inheritance of (GA/TC) sub(n) and (AC/GT)

- sub(n) repeats in the European flat oyster *Ostrea edulis* (L.). *Mol. Mar. Biol. Biotech.* 4: 83-89.
- Naciri-Graven, Y., Martin, A.-G., Baud J.-P., Renault, T. and Gérard A. Selecting flat oyster *Ostrea edulis* for survival against the parasite *Bonamia ostreae*. *J. Exp. Mar. Biol. Ecol.* in press.
- Nell, J.A., Cox, E., Smith, I.R. and Maguire, G.B. (1994). Studies on triploid oysters in australia .1. the farming potential of triploid sydney rock oysters *Saccostrea commercialis* (Iredale and Roughley). *Aquaculture* 126: 243-255.
- Nell, J.A., O'Connor, W.A., Hand, R.E. and McAdam, S.P. (1995). Hatchery production of diploid and triploid clams, *Tapes dorsatus* (Lamarck 1818) a potential new species for aquaculture. *Aquaculture* 130: 389-394.
- Newkirk, G.F. (1986). Controlled mating of the european oyster, *Ostrea edulis*. *Aquaculture* 57: 111-116.
- Newkirk, G.F. and Haley, L.E. (1982). Progress in selection for growth-rate in the european oyster *Ostrea edulis. Mar. Ecol. -Prog. Ser.* 10: 77-79.
- Newkirk, G.F. and Haley, L.E. (1983). Selection for growth-rate in the european oyster, *Ostrea edulis* response of 2nd generation groups. *Aquaculture* 33: 149-155.
- Renault, T., Cochennec, N., and Grizel, H. (1995). *Bonamia ostreae*, parasite of the European flat oyster, *Ostrea edulis*, does not experimentally infect the Japanese oyster, *Crassostrea gigas*. *Bull. Eur. Ass. Fish Pathol.* 15(3): 78-80.
- Renault, T. (1996). Appearance and spread of diseases among bivalve molluscs in the northern hemisphere in relation to international trade. *Rev. Sci. Tech Off. Int. Epiz.* 15: 551-556.
- Sanjuan, A., Zapata, C. and Alvarez, G. (1994). *Mytilus galloprovincialis* and *M. edulis* on the coasts of the iberian peninsula. *Mar. Ecol. Prog. Ser.* 113: 131-146.
- Scarpa, J., Wada, K.T. and Komaru, A. (1993). Induction of tetraploidy in mussels by suppression of polar body formation. *Nippon Suisan Gakkaishi* 59: 2017-2023.
- Sheridan, A.K., Smith, I.R. and Nell, J.A. (1996). Reducing the impact of environmental variation in a growth-rate improvement program for the sydney rock oyster *Saccostrea commercialis*. *Aquaculture* 143: 145-154.

- Toro, J.E. and Newkirk, G.F. (1990). Divergent selection for growth-rate in the european oyster *Ostrea edulis* response to selection and estimation of genetic-parameters. *Mar. Ecol. -Prog. Ser.* 62: 219-227.
- Toro, J.E. and Newkirk, G.F. (1991). Response to artificial selection and realized heritability estimate for shell height in the Chilean oyster Ostrea chilensis. Aquat. Liv. Res. 4: 101-108.
- Toro, J.E., Sanhueza, M.A., Winter, J.E., Aguila, P. and Vergara, A.M. (1995). Selection response and heritability estimates for growth in the chilean oyster *Ostrea chilensis* (Philippi, 1845). *J. Shell. Res.* 14: 87-92.
- Toro, J.E. and Sastre, H.D. (1995). Induced triploidy in the chilean blue mussel, *Mytilus chilensis* (Hupe, 1854), and performance of triploid larvae. *J. Shell. Res.* 14: 161-164.
- Utting, S.D. and Child, A.R. (1994). Genetic manipulation of the Manila clam (*Tapes philippinarum*) using cytochalasin-b to induce triploidy. *Aquaculture* 120: 271-282.
- Yamamoto, S. and Sugawara, Y. (1988). Induced triploidy in the mussel, *Mytilus edulis*, by temperature shock. *Aquaculture* 72: 21-29.
- Zouros, E. (1987). On the relationship between heterozygosity and heterosis: an evaluation of the evidence from marine mollusks. *Isozymes: Curr. Top. Biol. Med. Res.* 15: 255-270.

GENETIC IMPROVEMENT AND SELECTION IN SHELLFISH:

A REVIEW BASED ON OYSTER RESEARCH AND PRODUCTION

P. BOUDRY

M. BARRE

A. GERARD

IFREMER- LABORATOIRE DE GENETIQUE, AQUACULTURE & PATHOLOGIE (GAP) BP 133 17390 LA TREMBLADE, FRANCE



MAJOR MARINE BIVALVE SPECIES

Native species:

- large recruitment, fast growing, large populations
 - e.g. Mytilus edulis: production based on fattening of wild spat
- limited recruitment or slow growing or over-exploited populations
 - e.g. *Pecten maximus*: hatchery-based recruitment to sustain populations

Non-native species:

- easy recruitment, fast growing, large populations
 - e.g. *Crassostrea gigas*: production based on fattening of wild spat
 - e.g. Ruditapes philippinarum: Production initially based on aquaculture, expending wild populations
- small populations due to limited recruitment or over-exploitation
 - e.g. Mercenaria mercenaria

WORLD AQUACULTURE PRODUCTION OF THE MAJOR MARINE BIVALVE SPECIES

(world production > 5000 mt)

	Species	World production (mt)	Main countries of production (> 2000 mt)
muss els	Mytilus crassitesta	39700	Rep. Korea
	Mytilus chilensis	9500	Chile
	Mytilus edulis	325500	Canada, France, Germany, Ireland, Netherlands, Spain, Sweden, United-Kingdom
	Mytilus smaragdinus	38500	Philippines, Thailand
	Mytilus galloprovencialis	108800	France, Greece, Italy, South Africa
	Mytilus canaliculus	47000	New Zealand
oyste	Ostrea edulis	5800	Spain, France
rs			
	Crassostrea gigas	1237400	Australia, Canada, China, France, Japan, Koera Rep, New Zealand, U.S.A.
	Crassostrea virginica	89700	Canada, Mexico, U.S.A.
	Saccostrea commercialis	24700	Australia
	Crassostrea iredalei	11600	Philippines
scall ops	Pecten yessoensis	1025900	China, Japan
	Argopecten	59100	Chili

ทม	rnı	ıra	tus
pu.	$I \sim U$	II U	$\iota \omega \circ$

	parparatas		
clam s	Arca spp	93700	Korea Rep
3	Anadara granosa	134900	China, Korea Rep, Malaysia, Thailand
	Ruditapes decussatus	542200	China, Korea Rep, USA
	Mercenaria mercenaria	27500	Asia, USA

(FAO, 1995)

Crassostrea gigas (Thunberg, 1793)

- Originated from Japan Introduced into Europe in the early 70's because of mortality of the local Portuguese oyster *C. angulata*.



Ostrea edulis (Linné, 1758)

- Originated from Europe
- Production decreased drastically since the late 70's following the introduction of 2 parasites: Bonamia ostreae and Martelia refringens.



DESPITE THEIR ECONOMIC IMPORTANCE, GENETIC IMPROVEMENT HAS NOT YET HAD A GREAT IMPACT ON OYSTER SPECIES.

BUT SEVERAL APPROACHES EXIST:

1/ Introduction of New Species

e.g. the Pacific oyster Crassostrea gigas

2/ DEVELOPMENT OF POLYPLOIDS

e.g. triploidy in Crassostrea gigas

3/ HYBRIDIZATION BETWEEN SPECIES

e.g. hybridization within the genus Crassostrea

4/ SELECTION

e.g. resistance to bonamiosis in Ostrea edulis

1/ Introduction of New Species

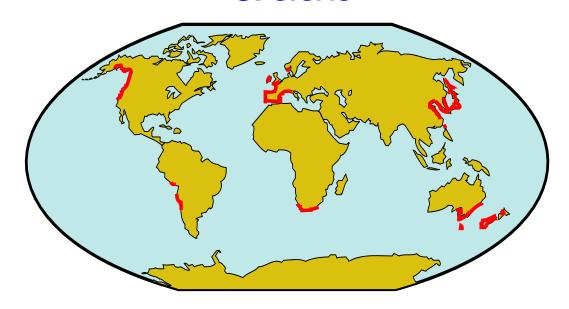
Up to now, the introduction of new species has been the most effective answer to disease problems or for the improvement of productivity.

- e.g. *C. gigas* was introduced into Europe to counter massive mortality of *C. angulata* due to a viral disease.
- e.g. *R. philippinarum* was introduced into Europe to improve productivity and to diversify production (as an alternative to *R. decussatus*) via aquaculture.

But the introduction of new species is

- limited by the availability of suitable species,
- constrained by their ecological impact.

WORLD GEOGRAPHIC DISTRIBUTION OF C. GIGAS



MAJOR INTRODUCTIONS OF *C. GIGAS*

Country	Year	Circumstan
		ces
Canada	1912	voluntary
Australia	1950	voluntary
New	1971	unintention
Zealand		al
France	1971	voluntary

THE INTRODUCTION OF *C. GIGAS* INTO FRANCE

1868:

Accidental introduction of *C. angulata* (Lamark, 1819), from Portugal into France (Gironde estuary).

1950's:

Up to 100,000 tons per year produced in France.

1967 to 1972 :

Major mortality leading to disappearance of *C. angulata* by 1973.

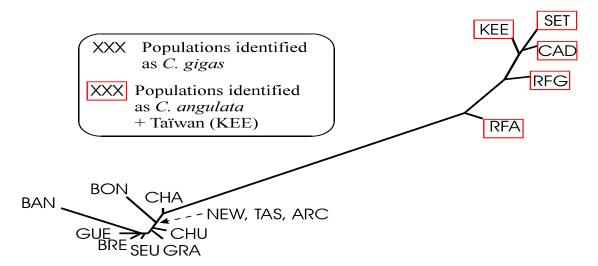
1971:

Introduction of *C. gigas* from British Colombia and Japan into France.

Populations presumed to be *C. angulata* have remained only along the southern coasts of Portugal and Spain.

ORIGIN AND GENETIC DIFFERENCIATION OF C. ANGULATA AS REVEALED BY MTDNA MARKERS

- C. gigas and C. angulata are the same species (no morphological, chromosomal or allozyme-based distinctions) but...
- One originated from Japan, the other is present in Portugal (but since when ?),
- One grows faster that the other,
- One is susceptible to an iridoviral disease, the other one is not (though associated mortalities have been reported).



Conclusion:

C. angulata might have been introduced from Taiwan into Portugal by the first merchant ships between Europe and Asia.

2/ DEVELOPMENT OF POLYPLOIDS

The induction of triploidy has been reported in:

mussels	Mytilus galloprovincialis, Mytilus edulis,
	Mytilus chilensis
oysters	Ostrea edulis, Saccostrea commercialis,
	Crassostrea gigas, Crassostrea virginica
pearl	Pinctada fucata, Pinctada martensii
oysters	,
scallops	Pecten maximus
clams	Tapes dorsatus, Ruditapes philippinarum,
	Mercenaria mercenaria

Tetraploids have been obtained in *C. gigas* and *M. galloprovincialis*.

WHY TRIPLOIDS?

- Triploidy induces sterility. The absence of reproductive effort leads to better growth performance.
- Triploidy induces higher heterozygosity. Heterozygosity is associated with growth performance in marine bivalves.

TRIPLOIDY IN C. GIGAS

In Pacific oysters over 2-years old, the resources allocated to reproduction are larger that those allocated to growth: 60-65 % of the resources are allocated to gametogenesis.

Triploidy can be induced in two ways:

- Crosses between tetraploids and diploids (4N x 2N),
- Suppression of polar body formation (Cytochalasin B or 6-DMAP).

Triploids are not totally sterile, but the reduced gametogenesis improves their quality in summer.

3/ HYBRIDIZATION BETWEEN SPECIES

- 1- <u>Hybridization among species with adjacent natural geographic distrubutions</u>
 - e.g. *Mytilus edulis* x *M. galloprovincialis* (Hybrid zone: France).
 - e.g. *Mercenaria mercenaria* x *M. campechiensis* (Hybrid zone: Florida, USA).

Most of these studies deal with the maintenance of hybrid zones (quantification of gene flow, fitness of hybrids...).

- 2- <u>Hybridization among closely related</u> <u>species</u> after introduction to new geographic areas, or experimental crosses:
 - e.g. hybrididation among *Crassostrea* species.

In most cases, interspecific hybrids show intermediate or reduced performance compared to their parents.

HYBRIDIZATION AMONG CRASSOSTREA SPECIES

F = fertilization; L = viable larvae; H = viable hybrids; X = result reported as negative

	C. gigas	C. rivularis	C. angulata	C. sikamea	C. virginica
C. gigas		FLH	FLH	FLH	FX
C. rivularis			FL?	FL?	FX
C. angulata				FLH	FX
C. sikamea					FX
C. virginica					

According to Gaffney & Allen (1993); and own results.

4/ SELECTION

Many experimental breeding programs show that heritable variation exists for traits of interest, and that genetic improvement can be achieved by selection.

But...

- In most studies, results are based on a single generation of selection,
- Genetic variability in the selected populations is sometimes limited.
- In most studies, environmental variation is not controlled properly, which leads to reduced heritability values.

EXPERIMENTAL BREEDING PROGRAMS IN OYSTERS

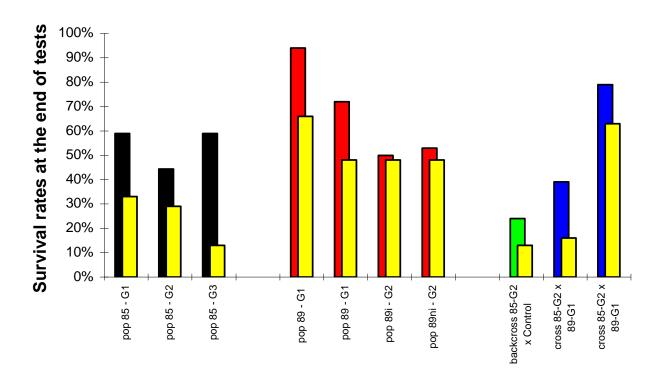
Authors	Species	Methods	Main results	
Lannan, 1972	C. gigas	11 FS families	Heritability for 14 traits related to growth	
		1 generation	(e.g. total weight at 18 mo, $h^2 = 0.37 \pm 0.2$)	
Beattie et al.,	C. gigas	13 FS families	Progress in resistance to summer disease (but	
1980		1 generation	inappropriate measurement)	
Toro & Newkirk,	O. edulis	Mass selection	Realized heritability for live weight and shell	
1990		1 generation	length	
			(e.g. at 18 mo, $h^2 = 0.19 \pm 0.07$)	
Toro & Newkirk,	T. chilensis	Mass selection	Realized heritability for decreasing shell length	
1991		1 generation	$h^2 = 0.34 \pm 0.12$	
Toro <i>et al</i> ., 1995	T. chilensis	Mass selection	Realized heritability for shell length and live	
		1 generation	weight (at 27 mo, $h^2 = 0.43 \pm 0.18$)	
Sheridan <i>et al</i> .,	S. commercialis	Mass selection	Progress in testing methods (measurement of	
1996		2 generations	environmental variability)	
Newkirk &	O. edulis	Mass selection	Progress in live weight at the first generation,	
Haley, 1982 &		2 generations	lack of response to selection in the second	
1983			generation due to lack of variability	

SELECTION FOR BONAMIOSIS RESISTANCE IN THE FLAT OYSTER OSTREA EDULIS

- Flat Oyster production has decreased drastically since the late 70's following the introduction of 2 parasites: Bonamia ostreae and Martelia refringens.
- In 1985, a program was initiated by pathologists to select for bonamiosis resistance based on:
- 1- The fact that bonamiosis is present in all production sites while marteliosis is only present in estuaries,
- 2- The ability to purify the parasite and to infect oysters (not yet availlable for marteloisis), which enables the shortening of the selection cycle.
- As spontaneous infestation induces mortality in 3 to 4-year old oysters, natural selection has not yet lead to economically significant tolerance levels.

	Pop 85	Pop 89 non-	Pop 89 inoc	Contr
		inoc		ol
HISTORY				
	cycle 1 (85-90)		cycle 1 (1988)	-
mass selection	no inoculation		by inoculation	
	cycle 2 (90-95)	cycle 1 (89-95)	cycle 2 (89-95)	-
	no inoculation	no inoculation	no inoculation	
combined individual and full-	cycle 3 (95-98)	cycle 2 (95-98)	cycle 3 (95-98)	-
sib family selection	by inoculation	by inoculation	by inoculation	
number of parents of the full-sib	58 parents	32 parents	24 parents	-
families produced in 1995				
GENETIC DIVERSITY				
number of oysters analysed	67	51	38	49
mean number of alleles per	13.2	5.5	9.5	21
locus				
maximum number of alleles per	15	6	13	26
locus				
number of founders	≥8	3	8≤ n ≤15	-

Main characteristics of the 3 populations under selection



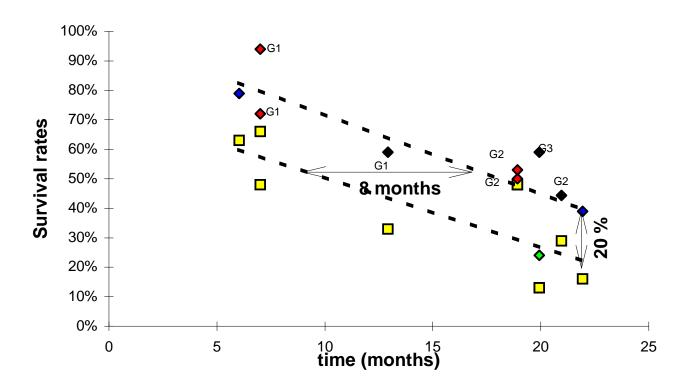
Controls

◆pop 85 : G1, G2, G3

◆pop 89 : G1, G2

◆cross 85-G2 x 89-G1

♦ backcross 85-G2 x control



CONCLUSION

Up to now, productivity improvement has been achieved by the introduction of alien species.

Immediate progress can result from triploidy induction in species with high resource allocation to reproduction.

Breeding programs have not yet reached a scale enabling proper genetic diversity management, multisite testing or effective improvement of the commercial stocks.

Public research institutes, commercial bivalve hatcheries and shellfish farmers should cooperate to adopte selective breeding programs as an integral part of the husbandry of shellfish species.